2024-2025
Mid-Year
Budget
Update
Success for Every Student,
Every Day



## Approved 2024-2025 Budget

# \$336 million







**Federal** 

Non-Revenue Limit State Aid Revenue Limit State Aid

**Local Property Taxes** 

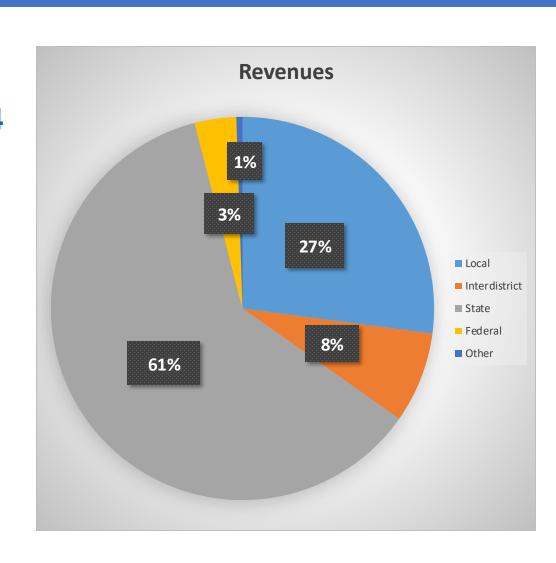
## 2024-2025 Aid & Tax Levy

- > Revenue Limit increases to \$11,729.33 per member
  - \$325 from State budget and
  - additional from the Operational Referendum in 2022
- State Equalization Aid increased
  - by \$10,325,878 (9.9%) to \$114,883,926.
- Private school vouchers increased
  - > by \$843,286 to a total of \$8,304,393
- > Tax Levy decrease by \$2,335,239 to \$75,849,170
- Levy for Debt repayment = \$14,848,891
- Mill rate of \$6.10 is the lowest tax rate in 40 years

# 2024-2025 Revenues

### **General Fund Revenues**

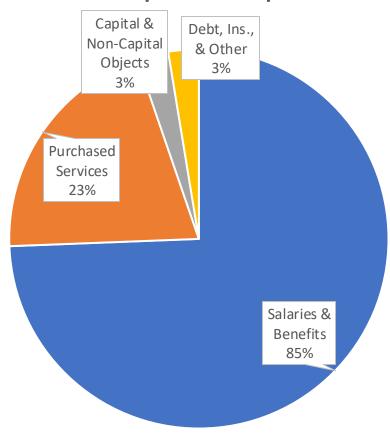
- Total Increase of \$5,027,588 over 2023-24
- Total \$214,361,506
- State Aids and grants up \$10.5 million
- Local revenues down \$6.3 million
- Interdistrict (OE) is up \$1.6 million
- Federal grants down \$1.86 million



# 2024-2025 Expenses

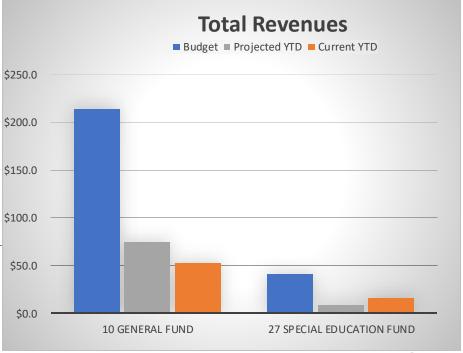
- Staffing and Compensation increases \$5.4 million
- Benefit increases\$5.6 million
- Purchased Services increases \$2.2 million
- Total \$225,298,636

#### **General & Special Ed Expenditures**

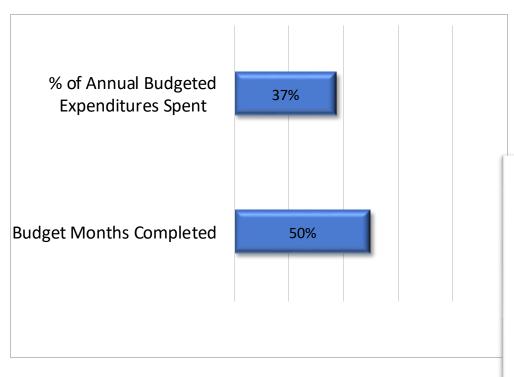


### Percentage of Annual Revenue Received

% of Annual Budgeted 26% Revenue Received \$250.0 \$200.0 **Budget Months** 50% Completed \$150.0 \$100.0 Revenue received through December totals \$55,596,500 of the annual budgeted total of \$214,361,500. The amount of budgeted revenue remaining is \$158,765,000.

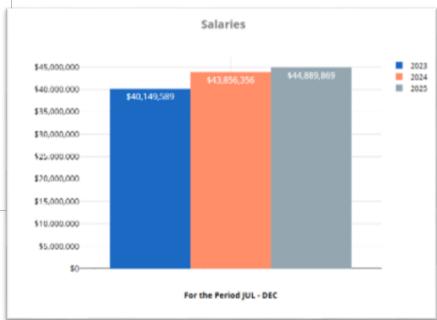


# Percentage of Annual Budget Expended



Expenditures through December total \$82,299,744 of the annual budgeted total of \$225,298,636.

The amount of budgeted expenditures remaining is \$142,998,892.



# 2024-2025 Budget

### **Fund Balance (General Fund 10)**

```
• Ending Balance for 2023-2024 $49,805,516
```

• Projected 2024-25 Ending Balance = \$38,868,386

### Current model projections:

**2024-25 Revenues – Expenses** 

- 12,504,255

### 2024-2025 Other Funds

### **Other Funds Expenditure Budgets:**

•	Funds 21 & 29
	Other Special Projects

\$ 3,337,850

•	<b>Fund</b>	39	Referendum	<b>Debt</b>
---	-------------	----	------------	-------------

\$12,848,891

•	<b>Fund</b>	41	&	49	<b>Capital</b>	<b>Projects</b>
---	-------------	----	---	----	----------------	-----------------

\$65,575,000

Fund 50 Food Service

\$9,015,160

• Fund 80 Community Services

\$2,851,508

## Questions?

