

100 North Appleton Street Appleton, WI 54911-4799 www.appleton.org

Meeting Agenda - Final Fox Cities Transit Commission

Tuesday, March 26, 2024 2:50 PM Council Chambers, 6th Floor

- 1. Call meeting to order
- 2. Pledge of Allegiance
- 3. Roll call of membership
- 4. Approval of minutes from previous meeting

24-0329 Approval of minutes from previous meeting

Attachments: MeetingMinutes 27-Feb-2024-07.pdf

5. Public Hearing/Appearances

<u>24-0330</u> Public Participation on Agenda Items

6. Action Items

24-0331 Approval of Payments

Attachments: February 2024 Payments.pdf

24-0332 Change Order Authorization for Furniture Purchase

Attachments: FCTC Memo Furniture PO increase.pdf

24-0333 Authorization to Award a five-year Contract with three one-year options to

Ecolane USA Inc. for the Provision of Paratransit Scheduling & Dispatch

Software

Attachments: FCTC Award Recommendation Memo Ecolane 2024.pdf

7. Information Items

24-0334 Financial Report

Attachments: February 2024 Income Statement.pdf

24-0335 Ridership Report

Attachments: February 2024 Ridership.pdf

- 8. Next meeting Date & Time
 - April 9, 2024, 2:50 PM Cancelled
 - April 23, 2024, 2:50 PM
- 9. Adjournment

Notice is hereby given that a quorum of the Common Council may be present during this meeting, although no Council action will be taken.

Reasonable Accommodations for Persons with Disabilities will be made upon Request and if Feasible.



100 North Appleton Street Appleton, WI 54911-4799 www.appleton.org

Meeting Minutes - Final Fox Cities Transit Commission

Tuesday, February 27, 2024

2:50 PM

Council Chambers, 6th Floor

- 1. Call meeting to order
- 2. Pledge of Allegiance
- 3. Roll call of membership

In person attendees: Chairperson Dearborn, Dexter, Jones, Brown, Kasimor,

Holzschuh, VandeHey Wurdinger, Firkus (arrived 2:54pm)

Virtual attendees: Detienne, Torrance

Present: 11 - Kasimor, Dexter, VandeHey, Chairperson Dearborn, Wurdinger, Detienne,

Torrance, Firkus, Jones, Brown and Holzschuh

Excused: 1 - Patza

4. Approval of minutes from previous meeting

24-0200 Approval of minutes from previous meeting

<u>Attachments:</u> Meeting Minutes 23-Jan-2024.pdf

Commissioner Wurdinger moved, seconded by Commissioner Jones, that the

Minutes be approved. Roll Call. Voice Vote. Motion Carried.

5. Public Hearing/Appearances

24-0201 Public Participation on Agenda Items

No public participation on agenda items.

6. Action Items

24-0202 Approval of Payments

Attachments: January 2024 Payments.pdf

Commissioner Kasimor moved, seconded by Commissioner Dexter, that the

Report Action Item be approved. Voice Vote. Motion Carried.

24-0203 Authorization to award a three-year contract with two one-year options to Running Inc. for the provision of Paratransit (ADA and Ancillary) Services

Attachments: FCTC Running contract memo.pdf

Commissioner Brown moved, seconded by Commissioner VandeHey, that the Report Action Item be recommended for approval. Voice Vote. Motion Carried.

24-0204 Authorization to award a two-year contract with three one-year options to

Lamers Bus Lines, Inc. to provide the Downtown Appleton Trolley

Service

<u>Attachments:</u> <u>FCTC Trolley contract memo.pdf</u>

Commissioner Wurdinger moved, seconded by Commissioner VandeHey, that the Report Action Item be recommended for approval. Voice Vote. Motion Carried.

7. Information Items

24-0205 Financial Report

Attachments: 2024 FCTC Monthly Income Statement.pdf

This Presentation was presented.

24-0206 Ridership Report

Attachments: January 2024 Ridership.pdf

This Presentation was presented.

24-0207 Reapplying for Federal 5339 (b) funds for the Whitman Facility Remodel

Phase 2 Project as approved by governing boards February 20, 2023

File No. 23-0158

This Presentation was presented.

<u>24-0208</u> Mobility Management and Travel Training Program Update

This Presentation was presented.

24-0209 Request for Future Agenda Items

This Presentation was discussed.

8. Next Meeting Date & Time

- March 12, 2024, 2:50 PM Cancelled
- March 26, 2024, 2:50 PM

9. Adjournment

A motion was made by Commissioner Brown, seconded by Commissioner Firkus, that this meeting was adjourned.. The motion carried unanimously.

City of Appleton Page 3



YEAR/PERIOD: 2024/2 TO 20 ACCOUNT/VENDOR		PO YEAR/PR TYP S	CHECK RUN CHECK	DESCRIPTION
58071000 58071000 620100 999990 DELTA AIR 00622077 999990 FOX VALLEY SHRM 999990 BUFFALO WILD WNGS 02 999990 HILTON HOTELS 999990 HOTELSCOM72052900664 999990 HOTELSCOM72052900531 999990 HOTELSCOM72052900664 999990 AMERICAN AIR00121158 999990 BEST WESTERN PREMIER 999990 AMTRAK .COM 05106375	118019 118657 118658 118740 118741 118742 118743 119570	min Training/Conferences 0 2024 2 INV P	665.20 pcard 40.00 pcard 85.00 pcard 207.24 pcard 245.76 pcard 403.51 pcard -245.76 pcard 394.20 pcard 874.54 pcard 47.00 pcard 2,716.69	Airfare for confere FOX VALLEY SHRM Con Waukesha Metro Safe D&A Conference Mayor Woodford Hote (REFUND FOR CANCELL Mayor Woodford Flig Municipal partner m Travel - DE
		ACCOUNT TOTAL	2,716.69	
58071000 630100 001619 CDW GOVERNMENT, INC. 001619 CDW GOVERNMENT, INC.		Office Supplies 0 2024 2 INV P 0 2024 2 INV P	88.99 pcard 73.70 pcard 162.69	Office supplies Office supplies
001983 AMAZON 001983 AMAZON 001983 AMAZON 001983 AMAZON 001983 AMAZON	117976 117980 118662	0 2024 2 INV P 0 2024 2 INV P	17.58 pcard 35.18 pcard 14.65 pcard 36.72 pcard 22.99 pcard	Office supplies Office supplies Office supplies Office supplies Office supplies
999990 QUILL CORPORATION 999990 QUILL CORPORATION 999990 QUILL CORPORATION 999990 QUILL CORPORATION 999990 QUILL CORPORATION 999990 QUILL CORPORATION	118659 118664 118665 119571	0 2024 2 INV P 0 2024 2 INV P	89.98 pcard -27.98 pcard 40.98 pcard 146.76 pcard 60.58 pcard 71.16 pcard	Office supplies Office supply credi Office supplies Office supplies Office supplies Office supplies
		ACCOUNT TOTAL	671.29	
58071000 630200 999990 GAN*WINEWSPAPERCIRC	117978	Subscriptions 0 2024 2 INV P	43.00 pcard	Post Crescent subsc
		ACCOUNT TOTAL	43.00	
58071000 630300 001646 STATE OF WISCONSIN 001646 STATE OF WISCONSIN		Memberships & Licenses 0 2024 2 INV P 0 2024 2 INV P	245.00 pcard 6.13 pcard 251.13	DMA EPAY EPCRA FEES DMA EPAY SERVICE FE



INVOICE LIST BY GL ACCOUNT

	PERIOD: 2024/2 TO 20 /VENDOR	024/2 DOCUMENT	PO	YEAR/PF	R TYP S	5	CHECK RUN CHECK	DESCRIPTION
999990	WAMM	118668	0	2024	2 INV F	50.00) pcard	Wisconsin Associati
				ACCOUNT	TOTAL	301.13	3	
	630400 UNITED STATES POSTAL UNITED STATES POSTAL		0		reight 2 INV F 2 INV F) pcard 7 pcard 7	FCTC postage FCTC postage
				ACCOUNT	TOTAL	9.27	7	
	631603 SAM'S CLUB SAM'S CLUB	118041 118042	0		Suppli 2 INV F 2 INV F	11.82	2 pcard 3 pcard	Supplies Supplies
				ACCOUNT	TOTAL	68.60)	
	632300 CINTAS CORPORATION CINTAS CORPORATION	118660 119565	0	Safety Supp 2024 2024	olies 2 INV F 2 INV F	20.22 71.54 91.77	3 pcard 4 pcard 7	Mats and safety sup Mats and Safety sup
				ACCOUNT	TOTAL	91.7	7	
58071000 000362	632700 DELL MARKETING L.P.	117610	0	Miscellaneo 2024	ous Equ ¹ 2 INV F	pment 1,776.1	5 021424 56294	8 Dell Workstation
				ACCOUNT	TOTAL	1,776.1	5	
58071000 001942	632800 APPLETON SIGN COMPAN	118115	0	Signs 2024	2 INV F	440.00	0 021424 56292	5 Sign production and
				ACCOUNT	TOTAL	440.00)	
58071000 000814	640300 LOOMIS ARMORED US, L	117552	0	Bank Servio 2024	ce Fees 2 INV F	165.48	3 020724 56285	2 JAN 2024 ARMORED CA
				ACCOUNT	TOTAL	165.48	3	
58071000 001237	640800 SHRED-IT USA	119572	0	Contractor 2024	Fees 2 INV F	57.83	3 pcard	Document shredding
001275	SRF CONSULTING GROUP	118167	2308	305 2024	2 INV F	10,971.97	7 021424 56301	9 Professional Servic
001771	RED SHOES PR, INC.	117402	0	2024	2 INV F	5,960.00	0 020724 56287	5 January Marketing e
003012	LANGUAGE LINE	118102	0	2024	2 INV F	362.10	5 021424 56298	2 Translation service

2



YEAR/PERIOD: 2024/2 TO 2 ACCOUNT/VENDOR	024/2 DOCUMENT	РО	YEAR/P	R TYP	S		CHECK RUN C	НЕСК	DESCRIPTION
			ACCOUNT	TOTAL		17,351.96			
58071000 641200 001771 RED SHOES PR, INC.	117400	0	Advertisin 2024	g 2 INV	Р	5,000.00	020724	562875	February 2024 digit
			ACCOUNT	TOTAL		5,000.00			
58071000 641301 001575 WE ENERGIES	566	0	Electric 2024	2 INV	Р	4,616.91	022824	563251	ELEC 707600246-0000
			ACCOUNT	TOTAL		4,616.91			
58071000 641302 001575 WE ENERGIES	566	0	Gas 2024	2 INV	Р	3,360.36	022824	563251	GAS 707600246-00001
			ACCOUNT	TOTAL		3,360.36			
58071000 642400 000928 VELOCITYEHS	117530	0	Software S 2024	upport 2 INV	Р	686.00	020724	562909	Legal Fees - 2024 S
001387 TYLER TECHNOLOGIES,	118571	2302	34 2024	2 INV	Р	3,045.00	022124	563148	Time & Attendance I
999990 www.FIELDWIRE.COM 999990 FIRE PIXEL INC 999990 ZOOM.US 888-799-9666 999990 YODECK.COM FLIPNODE		0 0 0 0	2024 2024	2 INV 2 INV 2 INV 2 INV	P P	612.00	pcard pcard		Fieldwire - VT - Pr Software maintenanc Monthly conference Software subscripti
			ACCOUNT	TOTAL		4,780.52			
58071000 643000 003122 ASCENSION MEDICAL GR	118112	0	Health Ser 2024	vices 2 INV	Р	300.00	021424	562927	Consortium Particip
			ACCOUNT	TOTAL		300.00			
58071000 659900 001142 RECYCLE THATSTUFF.CO	118671	0	Other Cont 2024	racts/0 2 INV	obliq P		pcard		Fee for electronic
			ACCOUNT	TOTAL		60.00			
		OR	G 58071000	TOTAL		41,753.13			
58072000 58072000 630901 000262 CHEMSTATION WISCONSI 000262 CHEMSTATION WISCONSI	119567	07 Vehicl 0 0				945.70 427.39 1,373.09			Shop supplies Shop supplies
000615 HARTLAND LUBRICANTS	118101	0	2024	2 INV	Р	127.82	021424	562970	Shop supplies



YEAR/PERIOD: 2024/2 TO 2 ACCOUNT/VENDOR	024/2 DOCUMENT	PO	YEAR/PR TYP	S	CHECK RUN CHECK	DESCRIPTION
000615 HARTLAND LUBRICANTS 000615 HARTLAND LUBRICANTS		0	2024 2 INV 2024 2 INV		022124 56311	O Shop supplies O Shop supplies
000759 KUNDINGER FLUID POWE	119569	0	2024 2 INV	P 69.08	pcard	Shop supplies
001316 SUPERIOR CHEMICAL CO 001316 SUPERIOR CHEMICAL CO		0	2024 2 INV 2024 2 INV		020724 56288	9 Shop supplies 9 Shop supplies
001655 AUTOMOTIVE SUPPLY CO 001655 AUTOMOTIVE SUPPLY CO 001655 AUTOMOTIVE SUPPLY CO	118119	0 0 0	2024 2 INV 2024 2 INV 2024 2 INV	P 476.15	021424 56293 021424 56293	2 Parts and shop supp 2 Tools, supplies and 2 Shop supplies
			ACCOUNT TOTAL	6,865.38		
58072000 630902 001655 AUTOMOTIVE SUPPLY CO	118119	0	Tools & Instrume 2024 2 INV	nts P 2,042.99	021424 56293	2 Tools, supplies and
			ACCOUNT TOTAL	2,042.99	1	
58072000 632200 000763 KWIK TRIP, INC	117553	0	Gas Purchases 2024 2 INV	Р 297.25	020724 56285	O Fuel for staff vehi
			ACCOUNT TOTAL	297.25		
58072000 632601 000006 ABC BUS, INC.	117389	0	Repair Parts 2024 2 INV	Р 308.04	020724 56282	4 Parts
000089 NEW FLYER OF AMERICA	117381 118099 118100 118200	0 0 0 0 0	2024 2 INV 2024 2 INV 2024 2 INV 2024 2 INV 2024 2 INV 2024 2 INV 2024 2 INV	P 12.07 P 1,046.28 P 403.65 P 1,666.80	020724 56286 021424 56299 021424 56299 022124 56312 022124 56312	O Parts O Parts 6 Parts 6 Parts 2 Parts 2 Parts
001595 JX TRUCK CENTER	117391 117392 117393 118103 118104	0 0 0 0	2024 2 INV 2024 2 INV 2024 2 CRM 2024 2 INV 2024 2 INV	P 15.96 P -1,389.72 P 65.88	021424 56297 021424 56297 021424 56297 021424 56297	6 Parts 6 Parts 6 Parts refund 6 Parts 6 Parts
001655 AUTOMOTIVE SUPPLY CO 001655 AUTOMOTIVE SUPPLY CO	118117 118119	0	2024 2 INV 2024 2 INV	P 86.14 P 1,092.36		2 Parts and shop supp 2 Tools, supplies and



YEAR/PERIOD: 2024/2 TO 2		D0-	VEAD (DD	TVD C		CHECK BUN CHECK	DECCRIPTION
ACCOUNT/VENDOR	DOCUMENT	PO	YEAR/PR	TYP S		CHECK RUN CHECK	DESCRIPTION
					1,178.50		
			ACCOUNT	TOTAL	5,593.78		
58072000 632700 000172 BAYCOM, INC.	118098	0	Miscellaneo 2024	ous Equipme 2 INV P	ent 192.00	021424 56293	4 Radio equipment
001791 RADIO ENGINEERING IN	117602	24009	98 2024	2 INV P	146.00	020724 56287	4 Receiver, GPS SIRF-
			ACCOUNT	TOTAL	338.00		
58072000 641700 001595 JX TRUCK CENTER 001595 JX TRUCK CENTER 001595 JX TRUCK CENTER	118105 118106 118107	0 0 0	2024	oairs & Mai 2 INV P 2 INV P 2 INV P	406.25 406.25	021424 56297	6 Service coach 2202 6 Service coach 1937 6 Service coach 1801
			ACCOUNT	TOTAL	1,218.75		
58072000 641800 001194 SAFETY-KLEEN 001194 SAFETY-KLEEN	117375 117378	0 0		rs & Maint 2 INV P 2 INV P	1,599.49		2 Equipment maintenan 2 Equipment maintenan
003291 ENERGITECH SERVICES,	118202	0	2024	2 INV P	463.00	022124 56309	7 Equipment maintenan
			ACCOUNT	TOTAL	2,153.49		
58072000 645100 000274 CINTAS CORPORATION 000274 CINTAS CORPORATION	118661 119566	0 0		rvices 2 INV P 2 INV P	95.72 724.89 820.61	pcard pcard	Mats & uniforms Mats and uniforms
			ACCOUNT	TOTAL	820.61		
		ORG	58072000	TOTAL	19,330.25		
58073000 58073000 640700 002545 GFL ENVIRONMENTAL 002545 GFL ENVIRONMENTAL 002545 GFL ENVIRONMENTAL 002545 GFL ENVIRONMENTAL	118416 118417 119129 119130	T 5307 Buildir 0 0 0 0 0	sõlid waste 2024 2024 2024 2024	P/Recycling INV P INV P INV P INV P INV P INV P	Pickup 109.20 259.75 109.20 259.75 737.90	pcard pcard	GFL ENVIRONMENTAL R GFL ENVIRONMENTAL T GFL ENVIRONMENTAL I GFL ENVIRONMENTAL I
			ACCOUNT	IOIAL	757.90		



YEAR/PERIOD: 2024/2 TO 2 ACCOUNT/VENDOR	2024/2 DOCUMENT	PO	YEAR/P	R TYP S	CHECK RUN C	HECK DESCRIPTION
58073000 644000 003022 BOB & DAVE'S 003022 BOB & DAVE'S 003022 BOB & DAVE'S 003022 BOB & DAVE'S	117386 117387 117388 118114	0 0 0 0	2024 2024	al Service 2 INV P 2 INV P 2 INV P 2 INV P	9,045.00 020724 10,590.00 020724 5,150.00 020724 200.00 021424 24,985.00	562830 Snow removal - TC 562830 Snow removal - TC 562830 Snow removal - TC 562936 Snow removal servic
			ACCOUNT	TOTAL	24,985.00	
58073000 645100 000274 CINTAS CORPORATION 000274 CINTAS CORPORATION 000274 CINTAS CORPORATION 000274 CINTAS CORPORATION	118660 118661 119565 119566	0 0 0 0	2024 2024	rvices 2 INV P 2 INV P 2 INV P 2 INV P	73.58 pcard 555.08 pcard 74.76 pcard -282.94 pcard 420.48	Mats and safety sup Mats & uniforms Mats and Safety sup Mats and uniforms
			ACCOUNT	TOTAL	420.48	
58073000 659900 002401 CLEAN POWER, LLC	117567	0	ther Cont 2024	racts/Obli 2 INV P	igation 573.22 021424	562944 Monthly Billing of
			ACCOUNT	TOTAL	573.22	
58073000 680300 1800 003202 SMA CONSTRUCTION 003202 SMA CONSTRUCTION	118121 118122	0 0		2 INV P 2 INV P	574,807.00 021424 240,682.50 021424 815,489.50	563017 VT Whitman Facility 563017 VT Whitman Facility
			ACCOUNT	TOTAL	815,489.50	
		ORG	58073000	TOTAL	842,206.10	
58074000 58074000 632200 001608 GARROW OIL CORPORATI		307 Operati 0 24012	Sas Purcha 27 2024	2 INV P	23,435.52 021424	562963 #1 Ultra Low sulfur
			ACCOUNT	TOTAL	23,435.52	
58074000 632602 003165 BRIDGESTONE	118166		ires 2 2024	2 INV P	1,062.83 021424	562937 Tire program
			ACCOUNT	TOTAL	1,062.83	
58074000 640800 002229 STAR PROTECTION AND	118113	0	Contractor 2024	Fees 2 INV P	9,864.75 021424	563021 Transit Center secu
002401 CLEAN POWER, LLC	117390	0	2024	2 INV P	4,007.50 020724	562831 Level 1 Bus cleanin
			ACCOUNT	TOTAL	13,872.25	



	PERIOD: 2024/2 TO 2 VENDOR	024/2 DOCUMENT	PC	VEAR/DI	R TYP S		CHECK RUN CHECK	DESCRIPTION
ACCOUNT	/ VENDOR	DOCUMENT	PC	YEAR/PI	C ITP 5	(CHECK KUN CHECK	DESCRIPTION
001588 001588	643000 THEDACARE, INC. THEDACARE, INC. THEDACARE, INC. THEDACARE, INC.	118108 118109 118110 118111	0 0 0 0	2024 2024	vices 2 INV P 2 INV P 2 INV P 2 INV P	85.00 190.00	021424 563045 021424 563046 021424 563047 021424 563048	DOT Physicals DOT Physicals DOT Physicals DOT Physicals
				ACCOUNT	TOTAL	585.20		
				ORG 58074000	TOTAL	38,955.80		
58075000 58075000 001186	640800 RUNNING, INC.	119882	VT 5307 ADA 0	Contractor	2 INV P	87,715.60 87,715.60	031324 563446	February VTII servi
58075000 001442	641308 VERIZON WIRELESS SER	119608	0	Cellular Ph 2024	nones 2 INV P	700.70	pcard	Data service
				ACCOUNT	TOTAL	700.70		
				ORG 58075000	TOTAL	88,416.30		
	640800 1806 RUNNING, INC.	119882	VT 5307 Anci 0	llary Paratra Contractor 2024 ACCOUNT	Fees 2 INV P	3,060.85 3,060.85	031324 563446	February VTII servi
	640800 1807 RUNNING, INC.	119882	0	Contractor	Fees 2 INV P	,		February VTII servi
	640800 1809 RUNNING, INC.	119887	0	Contractor 2024	Fees OC D 2 INV P	Demand Resp 31,635.45		February OC Rural s
				ACCOUNT	TOTAL	31,635.45		
	640800 1813 RUNNING, INC.	119885	0		2 INV P	2,626.05	031324 563446	February NWDAR serv
				ACCOUNT	TOTAL	2,626.05		
	640800 1818 CALUMET COUNTY	119889	0	Contractor 2024	Fees-CC R 2 INV P	2,302.77	031324 563378	February CC Van ser
				ACCOUNT	TOTAL	2,302.77		



CHECK RUN CHECK DESCRIPTION
nectr Hours 24,054.50 031324 563446 February Connector
24,054.50
nector Area 3,603.75 031324 563446 February Connector
3,603.75
igation 13.041.00 020724 562853 2023 4th Quarter MM
13,041.00
80,420.27
1,111,081.85
1

^{**} END OF REPORT - Generated by Debra Ebben **



March 19, 2024

To: Fox Cities Transit Commission

From: Ronald C. McDonald, General Manager

Subject: Change Order Authorization for Furniture Purchase

Background:

Valley transit broke ground on the Whitman Ave. construction project in August 2023. The Fox Cities Transit Commission approved Valley Transit's request to issue a purchase order to Building Services Incorporated (BSI) for office furniture in September 2023. The purchase order is for furniture necessary for the project and was issued for \$259,187; \$236,533.77 plus contingency (10%) \$23,653.23.

Valley Transit is using Federal Section 5310 funds for a portion of the Whitman construction project that is designated office space for Valley Transit's Mobility Manager, Travel Trainer and future expansion of a demand response ADA dispatch. Furniture for this area was not included in the original purchase order because it was considered future expansion. As recommended by the Federal Transit Administration, Valley Transit will utilize its lapsing 5310 funding to support facility expenses, like furniture, related to the mobility management and paratransit functional areas of the facility renovation project.

Valley Transit is authorized to purchase office furniture through the State of Wisconsin competitive procurement, 505ENT-M20-OFFURNITUR. BSI is an eligible dealer within the state contract. BSI provided a proposal for the additional furniture which exceeds the contingency included in the existing purchase order.

Fiscal Impact:

BSI proposed furniture to cost \$45,652.43, including delivery and installation. Valley Transit has grant funds and has budgeted sufficiently to purchase this furniture.

Recommendation:

Staff recommends increasing Purchase Order #230721 to include labor and materials to furnish the new offices space for Valley Transit's Mobility Manager and Travel Trainer.



February 26, 2024

To: Fox Cities Transit Commission
City of Appleton Common Council

From: Ron McDonald, General Manger

Subject: Award Recommendation for Paratransit Scheduling & Dispatch Software (ADA & Ancillary)

BACKGROUND

Valley Transit owns software to assist with the scheduling and dispatch of demand response rides provided by our service contractor (Running Inc). Running Inc staff use the software to manages rides provided under six transportation services/programs: Valley Transit II; Senior Transportation Service; VT Connector; Northern Winnebago Dial A Ride; Outagamie County Rural; and Outagamie County Human Services Transportation. The software helps Running Inc. staff to determine the eligibility of each requested trip, record trip reservations, produce daily manifests for each vehicle, monitor on-time performance, track vehicles, and other operational support. Valley Transit staff use the software to enter eligible riders, access data from each ride, and monitor services provided by Running Inc. The current software was purchased from a vendor named Ecolane in 2019. Valley Transit's 5-year contract with Ecolane expires on July 8, 2024.

In preparation for this procurement, Valley Transit staff developed a request for proposal (RFP) to solicit contractors to provide a scheduling and dispatch software product. The scope of work included required features of the existing software and considered lessons learned from the previous software vendors. City of Appleton IT staff provided input on the data security and storage elements of the scope.

The RFP document was sent directly to vendors who were known scheduling and dispatch software suppliers; posted on the State of Wisconsin's Vendornet system; and advertised online with the *Post-Crescent, Oshkosh Northwestern* and *Green Bay Press Gazette*. Proposals were due on January 26, 2024. Six proposals were received. The proposing vendors included: Ecolane USA, Inc. (Wayne, PA); CTS (Swansboro, NC); HBSS (Lowell, MA); IT Curves (Gaithersburg, MD); Spare Labs (Vancouver, BC); and Via Mobility, LLC (New York, NY). All proposals were deemed responsive by meeting the mandatory requirements cited in the RFP.

ANALYSIS

Each proposal was reviewed by the evaluation team based on the proposed solution, experience/qualifications, technical support, training & price. The evaluation team unanimously agreed that the proposals from Ecolane and Via should move forward with the evaluation. Both Ecolane and Via were invited to a demonstration and interview held on February 28, 2024. After

considering all factors, the evaluation team unanimously concluded that Ecolane USA, Inc. (Wayne, PA) had proposed the best value for Valley Transit.

Ecolane's scheduling and dispatch software is used by over 300 agencies in the United States, including several transit properties in Wisconsin. All references provided positive comments and all cited a track record of continual improvements resulting from use of Ecolane's software.

A summary of the tools & features of the new system includes: intuitive and effective scheduling; ability to handle multiple programs with complex service boundaries; cloud-based server; data security measures; effective training & support; web interface for all browsers; detailed client screen; GTFS interface (displays when bus is better option); vehicle tracking; detailed reports & ability to create ad-hoc reports; data integration with Valley Transit's TransTrack database; administrative software with custom user permissions; access to data in established reports or raw format; and proven success at similar sized transit systems. Valley Transit currently uses Ecolane's legacy software product and will transition to Ecolane's new product, called EVOLUTION, this spring.

Since Ecolane is Valley Transit's current provider, there will be no need to purchase new hardware (tablets, power cords or mounting) for Running's fleet of vehicles.

FISCAL IMPACT

The project will have a total year-one fiscal impact of \$27,520, which is within the 2024 budget line item for this software service. The software's annual service fee remains at \$27,520 for years 2-8 of the contract.

RECOMMENDATION

Staff recommends authorization for Valley Transit to enter into an 8-year contract with Ecolane USA, Inc. to provide Scheduling & Dispatch Software according to the amounts listed above.

City of Appleton VALLEY TRANSIT INCOME STATEMENT For two months Ending February 29, 2024

			,			
	Month of	Prior	YTD As of	Prior	2024	2024
	February	Year	February	YTD	Amended	% of Total
Description	Actual	February	Actual	February	Budget	Budget
REVENUES						
Bus Fare Revenue	48,033	36,802	76,517	65,153	858,843	8.91%
Paratransit Fare Revenue	15,588	28,046	31,487	60,700	655,230	<u>4.81%</u>
Total Fare Revenue	63,621	64,848	108,004	125,853	1,514,073	7.13%
rotarr are nevenue	03,021	04,040	100,004	123,033	1,514,075	7.1370
Other Charges for Service	3,262	3,527	5,645	3,527	65,000	8.68%
Other Revenues	3,988	3,553	4,746	4,334	8,000	<u>59.33%</u>
TOTAL REVENUES	70,871	71,928	118,395	133,714	1,587,073	<u>7.46%</u>
EXPENSES BY LINE ITEM						
Regular Salaries & Labor pool alloc	319,012	218,717	498,435	328,774	3,561,580	13.99%
Overtime	79,157	36,442	102,222	53,350	80,077	127.65%
Incentive Pay	-	-	1,480	-	1,335	110.86%
Other Compensation	-	-	-	-	-	-
Fringes	104,697	92,423	169,458	181,997	1,520,881	11.14%
Unemployment Compensation	(38,973)	,	(38,973)	-	-	-
Salaries & Fringe Benefits		247 502		E64 121	E 162 072	141004
Salaries & Fringe Benefits	463,893	347,582	732,622	564,121	5,163,873	14.19%
Training & Conferences	2,717	1,614	2,717	3,908	27,200	9.99%
Employee Recruitment	2,717	600	1,785	600	7,280	24.52%
	-					
Office Supplies & Parking Permits	671	99	1,682	606	5,400	31.15%
Subscriptions	43	40	178	175	1,020	17.45%
Memberships & Licenses	301	-	9,140	8,366	18,000	50.78%
Postage & Freight	9	2	11	4	3,700	0.30%
Awards & Recognition	-	-	20	-	930	2.15%
Food & Provisions	-	-	-	632	1,240	0.00%
Insurance	=	-	193,295	177,406	287,035	67.34%
Insurance dividend & return of surplus	-	-	-	-	-	-
Depreciation Expense	-	-	-	-	1,423,874	0.00%
. Administrative Expenses	3,741	2,355	208,828	191,697	1,775,679	11.76%
Administrative Expenses	3,7 41	2,333	200,020	151,057	1,775,075	11.7070
Landscape Supplies	_	_	_	_	1,500	0.00%
Shop Supplies & Tools (& misc)	8,977	11,547	9,610	11,665	55,450	17.33%
Printing & Reproduction	-	540	217	540	27,910	0.78%
Uniforms	172	996	172	996	9,280	1.85%
Gas Purchases						10.32%
	23,733	29,605	77,708	59,692	752,750	
Safety Supplies	92	228	334	340	500	66.80%
Vehicle & Equipment Parts	6,657	32,576	12,205	36,919	322,300	3.79%
Miscellaneous Equipment	2,114	3,044	2,884	7,082	25,100	11.49%
Signs	440	1,760	809	2,757	12,000	<u>6.74%</u>
Supplies & Materials	42,185	80,296	103,939	119,991	1,206,790	8.61%
Accounting/Audit	-	_	-	_	15,000	0.00%
Bank Services	165	263	165	349	6,680	2.47%
Solid Waste/Recycling	738	-	738	337	5,753	12.83%
Contractor Fees	197,625	157,797	361,624	301,365	3,665,283	9.87%
Advertising	6,200	5,950	11,800	10,950	50,309	23.46%
Health Services	885	1,956	885	2,244	9,200	9.62%
Snow Removal Services	24,985	10,889	25,735	13,198	56,008	45.95%
Laundry Services	1,241	895	1,115	895	15,340	7.27%
Other Contracts/Obligations	633	583	1,206	3,225	111,190	1.08%
Purchased Services	232,472	178,333	403,268	332,563	3,934,763	10.25%
i dichasea services	232, ¬12	170,555	703,200	332,303	5,757,705	10.23/0

City of Appleton VALLEY TRANSIT INCOME STATEMENT For two months Ending February 29, 2024

	Month of	Prior	YTD As of	Prior	2024	2024
	February	Year	February	YTD	Amended	% of Total
Description	Actual	February	Actual	February	Budget	Budget
Electric	4,617	5,070	10,014	5,070	56,732	17.65%
Gas	3,360	5,519	7,345	5,519	23,920	30.71%
Water	356	370	356	370	7,850	4.54%
Sewer	220	214	220	214	4,451	4.94%
Stormwater	662	662	662	662	10,000	6.62%
Telephone	843	852	990	1,929	29,156	<u>3.40%</u>
Utilities	10,058	12,687	19,587	13,764	132,109	14.83%
Building Repair & Maintenance	-	-	-	-		
Vehicle Repair & Maintenance	1,219	1,468	2,438	1,468	10,050	24.26%
Equipment Repair & Maintenance	2,153	3,245	2,153	3,245	9,650	22.31%
FMD Charges & Material	8,308	-	16,273	-	137,933	11.80%
Software Support	4,781	1,009	76,926	47,712	143,361	53.66%
Repairs & Maintenance	16,461	5,722	97,790	52,425	300,994	32.49%
Total Operating Expenses	768,810	626,975	1,566,034	1,274,561	12,514,208	12.51%
OPERATING INCOME (LOSS)	(697,939)	(555,047)	(1,447,639)	(1,140,847)	(10,927,135)	
NON-OPERATING REVENUES						
Federal Support	-	-	-	-	3,560,391	0.00%
State Support	-	-	-	-	3,082,885	0.00%
Appleton Support	-	-	-	-	724,810	0.00%
Other Local Support	237,004	35,752	790,716	72,876	1,899,499	41.63%
Investment Income	-	-	4,857	-	12,500	38.86%
Donations	4,167	4,167	8,330	8,330	63,386	13.14%
Fund Balance Applied	<u>-</u> _			<u>-</u>		Ξ
TOTAL NON-OPERATING REVENUE	241,171	39,919	803,903	81,206	9,343,471	8.60%
Buildings	240,832	10,577	240,832	10,577	7,500,000	3.21%
Machinery & Equipment	-	45,388	-	75,940	-	0.00%
Furniture & Fixtures	-	-	-	-	-	0.00%
Vehicles					50,000	0.00%
Capital Expenditures	240,832	55,965	240,832	86,517	7,550,000	3.19%
NET INCOME (LOSS)	(697,600)	(571,093)	(884,568)	(1,146,158)	(9,133,664)	

City of Appleton PURCHASED TRANSPORTATION For two months Ending February 29, 2024

Description PURCHASED TRANSPORTATION EXPENSE	Month of February Actual	Prior Year February	YTD As of February Actual	Prior YTD February	2024 Amended Budget	2024 % of Total Budget
VTII - Disabled	89,536	77,880	178,571	162,078	2,142,500	8.33%
VTII - Elderly	3,945	2,303	8,140	5,141	64,275	12.66%
PT - Optional (Sunday)	250	303	589	660	17,140	3.44%
Outagamie County Demand Response Rural	32,343	24,055	62,374	50,809	385,500	16.18%
Outagamie County Human Services Transportation	-	-	-	119	9,820	0.00%
Neenah Dial - A - Ride	3,267	4,177	6,301	8,604	192,423	3.27%
Calumet County Van Service	3,714	-	5,827	-	28,800	20.23%
Connector - Extended Service Hours	29,407	19,467	60,307	39,063	412,000	14.64%
Connector - Extended Service Area	3,940	5,098	8,292	10,377	141,625	5.85%
Downtown Trolley					40,800	0.00%
Total Purchased Transportation	166,402.00	133,283.00	330,401	276,851	3,434,883	9.62%



Total Passengers

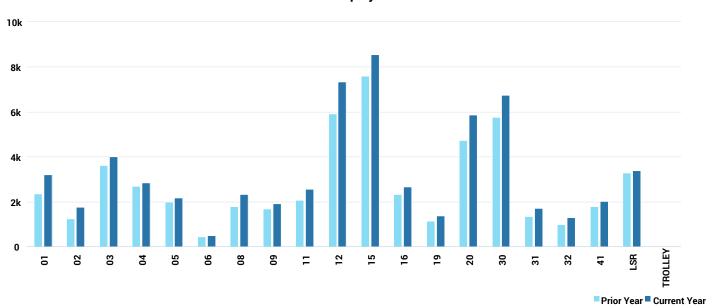
62,192

18% 52,695 change prev. year

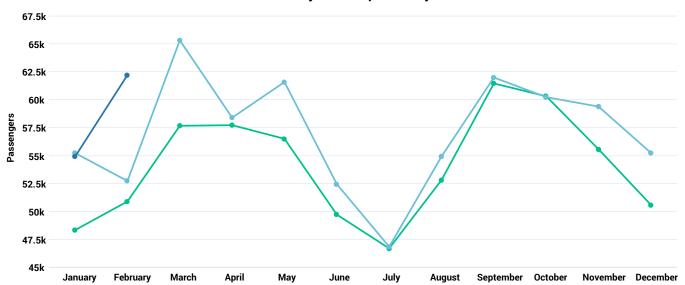
Monthly Fare Group Trend

Fare Group Desc	Prior Year	Current ▼	% Change
Passes & Tickets	21,962	26,212	19.4%
AASD	10,265	10,552	2.8%
Cash	8,092	9,145	13.0%
Transfers	7,016	8,587	22.4%
FVTC	3,567	5,199	45.8%
Free	941	1,428	51.8%
Lawrence University	852	1,069	25.5%

Ridership by Route



Monthly Ridership Trend by Year





Total Passengers

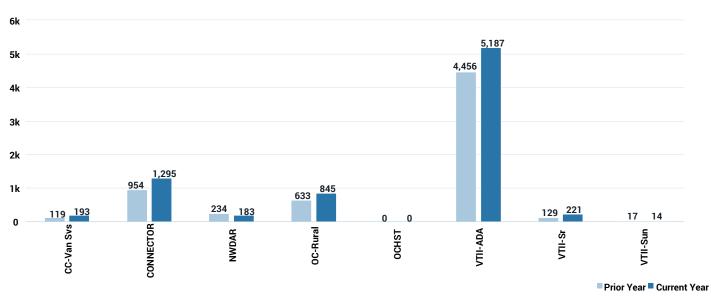
7,938

7 21% 6,542 change prev. year

Change in Rides by Program

Reporting Route	Prior Year	Current Year ▼	% Change
VTII-ADA	4,456	5,187	16.40%
CONNECTOR	954	1,295	35.74%
OC-Rural	633	845	33.49%
VTII-Sr	129	221	71.32%
CC-Van Svs	119	193	62.18%
NWDAR	234	183	-21.79%
VTII-Sun	17	14	-17.65%
OCHST	0	0	_

Monthly Ridership by Program



Monthly Ridership Trend by Year

