

100 North Appleton Street Appleton, WI 54911-4799 www.appleton.org

Meeting Agenda - Final Fox Cities Transit Commission

Tuesday, January 23, 2024 2:50 PM Council Chambers, 6th Floor

- 1. Call meeting to order
- 2. Pledge of Allegiance
- 3. Roll call of membership
- Approval of minutes from previous meeting

24-0067 Approval of minutes from previous meeting

Attachments: MeetingMinutes12-Dec-2023.pdf

5. Public Hearing/Appearances

24-0068 Public Participation on Agenda Items

6. Action Items

24-0069 Approval of Payments

Attachments: November 2023 Payments.pdf

December 2023 Payments.pdf

24-0070 Access Control Contract - Whitman Construction Project

Attachments: Authorization to Purchase Acess Control from Faith Technologies 01.17.2024.pc

7. Information Items

<u>24-0071</u> Financial Report

Attachments: Nov 2023 Income Statement.pdf

24-0072 Ridership Report

Attachments: November 2023 Ridership.pdf

December 2023 Ridership.pdf

24-0073 2023 4th Quarter KPI

Attachments: 2023 Quarterly KPI - QTR4.pdf

24-0074 Request for Future Agenda Items

8. Next Meeting Date & Time

- February 13, 2024, 2:50 PM Cancelled
- February 27, 2023, 2:50 PM

9. Adjournment

Notice is hereby given that a quorum of the Common Council may be present during this meeting, although no Council action will be taken.

Reasonable Accommodations for Persons with Disabilities will be made upon Request and if Feasible.



100 North Appleton Street Appleton, WI 54911-4799 www.appleton.org

Meeting Minutes - Final Fox Cities Transit Commission

Tuesday, December 12, 2023

2:50 PM

Council Chambers, 6th Floor

- 1. Call meeting to order
- 2. Pledge of Allegiance
- 3. Roll call of membership

In person attendees: Chairperson Dearborn, Wurdinger, Brown, Patza,

Torrance, Dexter, Holzschuh, Detienne, Firkus, Jones

Vertual attendees: Kasimor

Present: 11 - Kasimor, Dexter, Chairperson Dearborn, Wurdinger, Detienne, Patza,

Torrance, Firkus, Jones, Brown and Holzschuh

Excused: 1 - VandeHey

4. Approval of minutes from previous meeting

23-1440 Approval of minutes from previous meeting

<u>Attachments:</u> MeetingMinutes 24-Oct-2023.pdf

 $\label{lem:commissioner} \textbf{Commissioner Wurdinger moved}, \textbf{seconded by Commissioner Torrance}, \textbf{that}$

the Minutes be approved. Voice Vote. Motion Carried.

5. Public Hearing/Appearances

23-1452 Public Participation on Agenda Items

No public participation on agenda items.

6. Action Items

23-1441 Approval of Payments

Attachments: October 2023 Payments.pdf

Commissioner Jones moved, seconded by Commissioner Patza, that the

payments be approved. Voice Vote. Motion Carried.

<u>23-1442</u>	Approve the Intermunicipal Agreement with Outagamie County for Specialized Transportation Services for 2024 Contingent on Outagamie County Approval
	Attachments: 2024 Outagaime Contract.pdf
	Commissioner Detienne moved, seconded by Commissioner Brown, that the agreement be recommended for approval. Voice Vote. Motion Carried.
<u>23-1443</u>	Approve the Intermunicipal Agreement with Winnebago County for Specialized Transportation Services for 2024 Contingent on Winnebago County Approval
	Attachments: 2024 Winnebago Contract.pdf
	Commissioner Dexter moved, seconded by Commissioner Jones, that the agreement be recommended for approval. Voice Vote. Motion Carried.
<u>23-1444</u>	Approve the Intermunicipal Agreement with Calumet County for Specialized Transportation Services for 2024 Contingent on Calumet County Approval
	Attachments: 2024 Calumet Contract.pdf
	Commissioner Patza moved, seconded by Commissioner Brown, that the agreement be recommended for approval. Voice Vote. Motion Carried.
<u>23-1445</u>	Approve the Intermunicipal Agreement with the City of Neenah for the Northern Winnebago Dial-A-Ride Service for 2024 Contingent on City of Neenah Approval
	Attachments: 2024 NW Dial-A-Ride Neenah.pdf
	Commissioner Jones moved, seconded by Commissioner Wurdinger, that the agreement be recommended for approval. Voice Vote. Motion Carried.
<u>23-1446</u>	Approve the Intermunicipal Agreement with the Village of Fox Crossing for the Northern Winnebago Dial-A-Ride Service for 2024 Contingent on the Village of Fox Crossing Approval
	<u>Attachments:</u> 2024 NW Dial-A-Ride Fox Crossings.pdf
	Commissioner Torrance moved, seconded by Commissioner Jones, that the agreement be recommended for approval. Voice Vote. Motion Carried.
<u>23-1447</u>	Approve 2024 - 2025 Federal Section 5310 Sub-recipient Contract
	Attachments: 2024 - 2025 5310 GRANT AGREEMENT LSS.pdf
	Commissioner Detienne moved, seconded by Commissioner Patza, that the contract be recommended for approval. Voice Vote. Motion Carried.

23-1448 Certify Valley Transit Public Transportation Agency Safety Plan (PTASP)

Attachments: PTASP Appendices.pdf

Commissioner Brown moved, seconded by Commissioner Jones, that the Public Transportation Agency Safety Plan be recommended for approval. Voice Vote. Motion Carried.

7. Information Items

23-1449 Financial Report

Attachments: Oct 2023 Income Statement.pdf

The Financial Report was presented.

23-1450 Ridership Report

<u>Attachments:</u> October 2023 Ridership.pdf

The Ridership Report was presented.

23-1451 Request for Future Agenda Items

The report item was discussed.

8. Next Meeting Date & Time

- December 26, 2023, 2:50 PM Cancelled
- January 9, 2024, 2:50 PM Cancelled
- January 23, 2024, 2:50 PM

9. Adjournment

A motion was made by Commissioner Patza, seconded by Commissioner Brown, that this meeting was adjourned.. The motion carried unanimously.



YEAR/PERIOD: 2023/11 TO 2 ACCOUNT/VENDOR	023/11 DOCUMENT	PO	YEAR/PR TYP S	CHECK RUN CH	ECK DESCRIPTION
58071000 58071000 620100 003256 ST. PAUL ELDER SERV	112917	VT 5307 Admin 0	Training/Conference 2023 11 INV P	s 75.00 111523	561728 Outagamie Caregiver
999990 TSI 999990 TSI 999990 TSI	113611 113612 113613	0 0 0	2023 11 INV P 2023 11 INV P 2023 11 INV P	65.00 pcard 90.00 pcard 80.00 pcard 235.00	Transportation Safe Transportation Safe Transportation Safe
			ACCOUNT TOTAL	310.00	
58071000 620500 002158 CAREERBUILDER	112918	0	Employee Recruitmen 2023 11 INV P	t 258.57 122023	562101 October 2023 Postin
002694 RNS COMMUNICATIONS I	112335	0	2023 11 INV P	600.00 110823	561611 November advertisin
			ACCOUNT TOTAL	858.57	
58071000 630100 001983 AMAZON 001983 AMAZON	113294 113633	0	Office Supplies 2023 11 INV P 2023 11 INV P	52.50 pcard 24.82 pcard 77.32	Office supplies Office supplies
999990 QUILL CORPORATION 999990 QUILL CORPORATION	113296 113595	0	2023 11 INV P 2023 11 INV P	58.91 pcard 108.87 pcard 167.78	Office supplies Office supplies
			ACCOUNT TOTAL	245.10	
58071000 630200 001517 GANNETT WISCONSIN	113295	0	Subscriptions 2023 11 INV P	43.00 pcard	Monthly subscriptio
			ACCOUNT TOTAL	43.00	
58071000 630400 001583 UNITED STATES POSTAL	113356	0	Postage / Freight 2023 11 INV P	15.84 pcard	Postage - partners
			ACCOUNT TOTAL	15.84	
58071000 631603 001198 SAM'S CLUB	113380	0	Other Misc. Supplie 2023 11 INV P	s 110.80 pcard	Supplies
001607 GRAINGER, INC.	113292	0	2023 11 INV P	22.64 pcard	Misc supplies
001983 AMAZON 001983 AMAZON	113293 113350	0	2023 11 INV P 2023 11 INV P	15.99 pcard 9.99 pcard 25.98	Misc supplies Misc supplies



INVOICE LIST BY GL ACCOUNT

YEAR/PERIOD: 2023/11 TO 2 ACCOUNT/VENDOR	2023/11 DOCUMENT	PO	YEAR/PR TYP S	CHECK RUN CHECK	DESCRIPTION
			ACCOUNT TOTAL	159.42	
58071000 632002 001121 QUICK PRINT CENTER,	113353	0	Outside Printing 2023 11 INV P	531.00 pcard	Envelopes
			ACCOUNT TOTAL	531.00	
58071000 632300 000274 CINTAS CORPORATION	113354	0	Safety Supplies 2023 11 INV P	79.55 pcard	Safety supplies and
999990 MYRON CORP	113351	0	2023 11 INV P	366.43 pcard	Safety supplies
			ACCOUNT TOTAL	445.98	
58071000 632700 000219 BUILDING SERVICE, IN	N 113471	230	Miscellaneous Equipment 0719 2023 11 INV P	1,584.70 112923 56	1837 Transit Center Furn
			ACCOUNT TOTAL	1,584.70	
58071000 640300 000814 LOOMIS ARMORED US, I	112946	0	Bank Service Fees 2023 11 INV P	170.64 111523 56	1699 OCTOBER ARMORED CAR
			ACCOUNT TOTAL	170.64	
58071000 640800 001771 RED SHOES PR, INC.	112340	0	Contractor Fees 2023 11 INV P	5,046.26 110823 56	1608 October marketing s
003012 LANGUAGE LINE	113035	0	2023 11 INV P	45.36 112223 56	1784 Translation service
			ACCOUNT TOTAL	5,091.62	
58071000 641200 001517 GANNETT WISCONSIN 001517 GANNETT WISCONSIN	112343 112344	0	Advertising 2023 11 INV P 2023 11 INV P		1571 Advertisement 1572 Advertising
001771 RED SHOES PR, INC.	112341	0	2023 11 INV P	5,000.00 110823 56	1608 November digital ad
			ACCOUNT TOTAL	5,263.73	
58071000 641301 001575 WE ENERGIES 001575 WE ENERGIES	562 563	0	Electric 2023 11 INV P 2023 11 INV P		1526 ELEC 707600246-0000 1885 ELEC 707600246-0000
			ACCOUNT TOTAL	7,893.30	
58071000 641302 001575 WE ENERGIES 001575 WE ENERGIES	562 563	0	Gas 2023 11 INV P 2023 11 INV P		31526 GAS 707600246-00001 31885 GAS 707600246-00001

2



YEAR/	/PERIOD: 2023/11 TO 20 F/VENDOR	023/11 DOCUMENT	PC	YEAR/PR TYP	· S _		CHECK RUN CHECK	DESCRIPTION
- ACCOUNT	T/ VENDOR	DOCUMENT	P0	TEAR/PR TYP	_3_ _		CHECK KUN CHECK	-DL3CKIPTION
						989.39		
				ACCOUNT TOTAL		989.39		
58071000 999990	642400 ZOOM.US 888-799-9666	113349	0	Software Support 2023 11 INV		10.00	pcard	Monthly teleconfere
				ACCOUNT TOTAL		10.00		
				ORG 58071000 TOTAL		23,612.29		
58072000 58072000 000035 000035	630901 AIRGAS USA, LLC AIRGAS USA, LLC	113030 113433	VT 5307 Vehi 0 0	cle Maintenance Shop Supplies 2023 11 INV 2023 11 INV			112223 561750 112923 561830	Shop supplies Shop supplies
000176	BELSON COMPANY	112333	0	2023 11 INV	Р	134.22	110823 561547	msb supplies
000866	MENARDS	113636	0	2023 11 INV	Р	163.88	pcard	Shop supplies
001333	TARTAN SUPPLY CO., I	114399	0	2023 11 INV	Р	102.85	pcard	TARTAN SUPPLY CO LL
001610	GARROW PROPANE CORPO	113432	0	2023 11 INV	Р	268.15	112923 561850	LP - Shop supplies
	AUTOMOTIVE SUPPLY CO AUTOMOTIVE SUPPLY CO		0	2023 11 INV 2023 11 INV		1,001.47 35.04 1,036.51	111523 561656 112223 561756	Parts & supplies Shop supplies
				ACCOUNT TOTAL		1,843.89		
58072000 000763	632200 KWIK TRIP, INC	112328	0	Gas Purchases 2023 11 INV	Р	431.12	110823 561589	October staff vehic
				ACCOUNT TOTAL		431.12		
	632601 NEW FLYER OF AMERICA NEW FLYER OF AMERICA		0	Repair Parts 2023 11 INV 2023 11 INV		2,976.86 67.96 3,044.82	111523 561711 112223 561793	
001595 001595 001595	JX TRUCK CENTER	113017 113018 113020 113027 113028	0 0 0 0	2023 11 INV 2023 11 CRM 2023 11 CRM 2023 11 CRM 2023 11 CRM	P P P	645.80 -59.98 -79.40 -270.00 -72.99	112223 561781 112223 561781 112223 561781	Parts Core credit Parts return Core credit Part return



YEAR/PERIOD: 2023/11 TO 2 ACCOUNT/VENDOR	2023/11 DOCUMENT	PO	YEAR/PR TYP S	CHECK RUN CHECI	<pre>C DESCRIPTION</pre>
001655 AUTOMOTIVE SUPPLY CO	112922	0	2023 11 INV P	40.99 111523 50	61656 Parts & supplies
			ACCOUNT TOTAL	3,249.24	
58072000 632700 001791 RADIO ENGINEERING IN	N 112401	230	Miscellaneous Equipment 0790 2023 11 INV P	1,562.00 110823 50	61607 Cameras and Equipme
			ACCOUNT TOTAL	1,562.00	
58072000 641800 000615 HARTLAND LUBRICANTS	112926	0	Equip Repairs & Maint 2023 11 INV P	127.90 111523 50	61688 Oil analysis
001392 U.S. VENTURE, INC	113032	0	2023 11 INV P	405.50 112223 50	61814 Equipment maintenan
			ACCOUNT TOTAL	533.40	
58072000 642400 002735 NOREGON SYSTEMS, INC	113346	0	Software Support 2023 11 INV P	360.00 pcard	Allison subscript r
			ACCOUNT TOTAL	360.00	
58072000 643000 001588 THEDACARE, INC.	113430	0	Health Services 2023 11 INV P	105.00 112923 50	61870 DOT Physical
			ACCOUNT TOTAL	105.00	
58072000 645100 000274 CINTAS CORPORATION	113355	0	Laundry Services 2023 11 INV P	134.10 pcard	Uniforms and mats
			ACCOUNT TOTAL	134.10	
		C	DRG 58072000 TOTAL	8,218.75	
58073000 58073000 632700 000982 NORDON BUSINESS	112927	VT 5307 Build	ding Maintenance Miscellaneous Equipment 2023 11 INV P	850.00 111523 50	61713 TC admin workspace
			ACCOUNT TOTAL	850.00	
58073000 640700 002545 GFL ENVIRONMENTAL 002545 GFL ENVIRONMENTAL	114367 114368	0	Solid Waste/Recycling Pick 2023 11 INV P 2023 11 INV P	255.75 pcard 104.00 pcard 359.75	GFL ENVIRONMENTAL T GFL ENVIRONMENTAL R
			ACCOUNT TOTAL	359.75	
58073000 644000 003022 BOB & DAVE'S	112923	0	Snow Removal Services 2023 11 INV P	1,105.00 111523 50	61659 Snow removal TC
			ACCOUNT TOTAL	1,105.00	



YEAR/PERIOD: 2023/11 TO 2 ACCOUNT/VENDOR	023/11 DOCUMENT	PO	YEAR/PR TYP	S	CHECK RUN CHECK	DESCRIPTION
58073000 645100 000274 CINTAS CORPORATION 000274 CINTAS CORPORATION	113354 113355	Lau 0 0	ndry Services 2023 11 INV 2023 11 INV		7 pcard 1 pcard 8	Safety supplies and Uniforms and mats
			ACCOUNT TOTAL	526.6	8	
58073000 659900 002401 CLEAN POWER, LLC	112385	Oth	er Contracts/0 2023 11 INV	obligation P 573.2	2 111523 561665	Janitorial Services
		,	ACCOUNT TOTAL	573.2	2	
58073000 680300 1800 001021 WESTWOOD INFRASTRUCT 001021 WESTWOOD INFRASTRUCT		Bui 0 0	ldings 2023 11 INV 2023 11 INV		0 111523 561746	Whitman project pro Professional servic
002560 KUENY ARCHITECTS	113427	0	2023 11 INV	P 26,134.6	9 112923 56185	Engineering service
003202 SMA CONSTRUCTION	113434	0	2023 11 INV	P 413,854.9	6 112923 561867	VT Whitman Facility
003239 IMEG	112329	0	2023 11 INV	P 2,839.9	5 110823 561580) Whitman project pro
999990 www.fieldwire.com	113281	0	2023 11 INV	P 44.0	0 pcard	WWW.FIELDWIRE.COM W
			ACCOUNT TOTAL	445,005.3	5	
		ORG 5	8073000 TOTAL	448,420.0	0	
58074000 58074000 632200 001608 GARROW OIL CORPORATI			s Purchases 2023 11 INV	P 22,064.8	8 111523 561682	? #2 Ultra Low Sulfur
			ACCOUNT TOTAL	22,064.8	8	
58074000 632602 001926 GOODYEAR TIRE AND RU	112925	Tir O	es 2023 11 INV	P 2,650.3	5 111523 561684	Tire lease program
003165 BRIDGESTONE 003165 BRIDGESTONE	112979 113111	230542 230542	2023 11 INV 2023 11 INV		4 112223 561763) Tire program L Tire program
		,	ACCOUNT TOTAL	3,627.3	9	
58074000 640800 002229 STAR PROTECTION AND 002229 STAR PROTECTION AND	112339 113033	Con: 0 0	tractor Fees 2023 11 INV 2023 11 INV	P 10,275.0 P 9,731.2		October 2023 securi September security



YEAR/PERIOD: 2023/11 TO 2 ACCOUNT/VENDOR	023/11 DOCUMENT	PC	YEAR/PR TYP S	5 CHECK RUN CH	HECK DESCRIPTION
ACCOUNTY VERBOR	-BOCOMENT	P(TEAR/FR TIP .		DESCRIPTION
		_		20,006.25	
002401 CLEAN POWER, LLC	112337	0	2023 11 INV I	,	561551 Level 1 bus cleanin
			ACCOUNT TOTAL	24,419.40	
58074000 643000 001588 THEDACARE, INC.	112332	0	Health Services 2023 11 INV I		561617 DOT Physicals
001588 THEDACARE, INC. 001588 THEDACARE, INC.	113429 113430	0	2023 11 INV I 2023 11 INV I	105.00 112923	561869 DOT Physical 561870 DOT Physical
				271.60	
			ACCOUNT TOTAL	271.60	
58074000 659900 999990 BHN*GIFTCARDS.COM	113297	0	Other Contracts/Ol 2023 11 INV I		Driver incentive pr
			ACCOUNT TOTAL	2,068.25	
			ORG 58074000 TOTAL	52,451.52	
58075000 58075000 640800		VT 5307 ADA	Paratransit Contractor Fees		
001186 RUNNING, INC.	113810	0	2023 11 INV I	89,942.40 121323	562052 November VTII, Elde
			ACCOUNT TOTAL	89,942.40	
58075000 641308 001442 VERIZON WIRELESS SER	113594	0	Cellular Phones 2023 11 INV I	700.70 pcard	Data plan
			ACCOUNT TOTAL	700.70	
			ORG 58075000 TOTAL	90,643.10	
58076000		VT 5307 Anc	llary Paratransit		
58076000 640800 1806 001186 RUNNING, INC.	113810	0	Contractor Fees 2023 11 INV I	2,880.80 121323	562052 November VTII, Elde
			ACCOUNT TOTAL	2,880.80	
58076000 640800 1807 001186 RUNNING, INC.	113810	0	Contractor Fees 2023 11 INV I	137.00 121323	562052 November VTII, Elde
•			ACCOUNT TOTAL	137.00	,
58076000 640800 1809 001186 RUNNING, INC.	113806	0	Contractor Fees 00 2023 11 INV I		562052 November rural serv
			ACCOUNT TOTAL	29,733.75	



YEAR/PERIOD: 2023/11 TO 2 ACCOUNT/VENDOR	023/11 DOCUMENT	PO	YEAR/PR TYP S		CHECK RUN CHE	ECK	DESCRIPT	ION
58076000 640800 1813 001186 RUNNING, INC.	113808	0	Contractor Fees-Neenah DAR 2023 11 INV P	3,644.9	0 121323	562052	November	NWDAR serv
			ACCOUNT TOTAL	3,644.9	0			
58076000 640800 1819 001186 RUNNING, INC.	113809	0	Contractor Fees-Connectr Ho 2023 11 INV P	urs 24,943.5	0 121323	562052	November	Connector
			ACCOUNT TOTAL	24,943.5	0			
58076000 640800 1820 001186 RUNNING, INC.	113809	0	Contractor Fees-Connector A 2023 11 INV P		0 121323	562052	November	Connector
			ACCOUNT TOTAL	3,931.0	0			
58076000 659900 001600 LUTHERAN SOCIAL SERV	113036	0	Other Contracts/Obligation 2023 11 INV P	13,112.0	0 112223	561787	2023 3rd	Quarter MM
			ACCOUNT TOTAL	13,112.0	0			
		0	rg 58076000 TOTAL	78,382.9	5			
FUND 580 Val	ley Transit		TOTAL:	701,728.6	1			

^{**} END OF REPORT - Generated by Debra Ebben **



	PERIOD: 2023/12 TO 20		-80	VEAR OR TVD	CUECK DUN GUECK	DESCRIPTION
ACCOUNT	Γ/VENDOR	DOCUMENT	PO	YEAR/PR TYP S	CHECK RUN CHECK	DESCRIPTION
58071000 58071000	620500		VT 5307 Admin	Employee Recruitment		
	CAREERBUILDER CAREERBUILDER	114598 115283	0	2023 12 INV P 2023 12 INV P		November 2023 Posti December 2023 Posti
002130	CHILLIADOLLA	113203	· ·		288.30	December 2023 10361
002694	RNS COMMUNICATIONS I	113668	0	2023 12 INV P	600.00 120623 561962	Employee recruitmen
				ACCOUNT TOTAL	888.30	
58071000				Office Supplies		
	AMAZON	115145	0	2023 12 INV P	36.98 pcard	Office supplies
999990 999990	QUILL CORPORATION QUILL CORPORATION	115144 115146	0	2023 12 INV P 2023 12 INV P	-17.97 pcard 67.54 pcard	Return office suppl Office supplies
	QUILL CORPORATION	115147	Ō	2023 12 INV P	31.06 pcard 80.63	Office supplies
				ACCOUNT TOTAL	117.61	
F0071000	620200				117.01	
58071000 999990	GAN*WINEWSPAPERCIRC	113971	0	Subscriptions 2023 12 INV P	42.34 pcard	Post Crescent subsc
				ACCOUNT TOTAL	42.34	
58071000		114520	0	Postage / Freight 2023 12 INV P	4F 00 peard	FCTC mostage
001303	UNITED STATES POSTAL	114550	U		45.00 pcard	FCTC postage
				ACCOUNT TOTAL	45.00	
58071000 001573	630500 4IMPRINT, INC.	115142	0	Awards & Recognition 2023 12 INV P	771.01 pcard	Employee apprciatio
				ACCOUNT TOTAL	771.01	
58071000				Other Misc. Supplies		
002002	ACE HARDWARE OF APPL	115143	0	2023 12 INV P	31.11 pcard	ACE HDWE APPLETON
				ACCOUNT TOTAL	31.11	
58071000 001164	632001 RICOH USA, INC.	114048	0	City Copy Charges 2023 12 INV P	414.19 121323 562048	
001164	RICOH USA, INC. RICOH USA, INC.	114049 114051	0	2023 12 INV P 2023 12 INV P	359.31 121323 562048 621.08 121323 562048	
001104	RICOII USA, INC.	TT407T	O	2023 12 1NV F	1,394.58	
				ACCOUNT TOTAL	1,394.58	
58071000	632300			Safety Supplies		



YEAR/PERIOD: 2023/12 TO 2 ACCOUNT/VENDOR	023/12 DOCUMENT	PO	YEAR/PR TYP S	CHECK RUN CHECK	DESCRIPTION
000274 CINTAS CORPORATION	114528	0	2023 12 INV P	148.64 pcard	Safety supplies and
			ACCOUNT TOTAL	148.64	
58071000 632700	113970	0	Miscellaneous Equipment	112 22 neard	Micc Fauinment
001983 AMAZON		•	2023 12 INV P	112.33 pcard	Misc Equipment
003060 GMV SYNCROMATICS	114119	0	2023 12 INV P	780.00 122023 56212	3 Misc equipment
			ACCOUNT TOTAL	892.33	
58071000 640300 000814 LOOMIS ARMORED US, L 000814 LOOMIS ARMORED US, L 000814 LOOMIS ARMORED US, L	. 116117	0 0 0	Bank Service Fees 2023 12 INV P 2023 12 INV P 2023 12 INV P	83.11 011724 56254	2 ARMORED CAR SERVICE 5 ARMORED CAR SERVICE 5 ARMORED CAR SERVICE
			ACCOUNT TOTAL	418.85	
58071000 640800 001237 SHRED-IT USA	115166	0	Contractor Fees 2023 12 INV P	59.11 pcard	Shredding
001771 RED SHOES PR, INC.	113682	0	2023 12 INV P	4,181.25 120623 56195	9 November marketing
003012 LANGUAGE LINE	113689	0	2023 12 INV P	162.72 120623 56193	8 Translation service
			ACCOUNT TOTAL	4,403.08	
58071000 641200 000979 NL PRESS STAR/MULTI	113764	0	Advertising 2023 12 INV P	530.00 121323 56203	4 Advertising
001495 WFRV-TV 001495 WFRV-TV	114120 114122	0	2023 12 INV P 2023 12 INV P		2 Advertising 1 Advertising
001771 RED SHOES PR, INC.	113681	0	2023 12 INV P	5,000.00 120623 561959	9 December digital ad
			ACCOUNT TOTAL	11,979.92	
58071000 641301 001575 WE ENERGIES	564	0	Electric 2023 12 INV P	4,967.62 010324 56234	3 ELEC 707600246-0000
			ACCOUNT TOTAL	4,967.62	
58071000 641302 001575 WE ENERGIES	564	0	Gas 2023 12 INV P	2,596.03 010324 56234	3 GAS 707600246-00001
			ACCOUNT TOTAL	2,596.03	
58071000 641308			Cellular Phones		



	/PERIOD: 2023/12 TO 20 T/VENDOR	023/12 DOCUMENT	PO	YEAR/PR TYP S	CHECK RUN CHECK	DESCRIPTION
000250	CELLCOM APPLETON PCS	113972	0	2023 12 INV P	1,271.50 pcard	Data plan and cell
				ACCOUNT TOTAL	1,271.50	
58071000 999990	641800 FSC CORP	114531	0	Equip Repairs & Maint 2023 12 INV P	204.99 pcard	Office machine repa
				ACCOUNT TOTAL	204.99	
	642400 TRANSTRACK TRANSTRACK	113760 113761	0	Software Support 2023 12 INV P 2023 12 INV P		64 Software maintenanc 64 Software maintenanc
	WWW.FIELDWIRE.COM ZOOM.US 888-799-9666	114511 114524	0	2023 12 INV P 2023 12 INV P	44.00 pcard 10.00 pcard 54.00	PRO USERS Monthly teleconfere
				ACCOUNT TOTAL	14,364.00	
58071000 001142	659900 RECYCLE THATSTUFF.CO	114543	0	Other Contracts/Obligation 2023 12 INV P	1 20.00 pcard	Monitors recycling
				ACCOUNT TOTAL	20.00	
			(DRG 58071000 TOTAL	44,556.91	
58072000 58072000 000035	630901 AIRGAS USA, LLC	VT 5	307 Vehio 0	le Maintenance Shop Supplies 2023 12 INV P	68.38 122723 5622	06 Shop supplies
000176	BELSON COMPANY	115062	0	2023 12 INV P	121.15 122923 5622	76 MSB SUPPLIES - LINE
001194	SAFETY-KLEEN SAFETY-KLEEN SAFETY-KLEEN	113671 113763 113767	0 0 0	2023 12 INV P 2023 12 INV P 2023 12 INV P	504.27 121323 5620	64 Shop supplies 53 Shop supplies 53 Shop supplies
001333	TARTAN SUPPLY CO., I	116353	0	2023 12 INV P	43.26 pcard	Tartan Dec janitori
001655	AUTOMOTIVE SUPPLY CO	115056	0	2023 12 INV P	596.73 122723 5622	13 Parts & shops suppl
				ACCOUNT TOTAL	1,816.86	
	630902 SNAP-ON INDUSTRIAL SNAP-ON INDUSTRIAL	114526 115165	0	Tools & Instruments 2023 12 INV P 2023 12 INV P	485.69 pcard 59.48 pcard 545.17	Tools Tools



YEAR/PERIOD: 2023/12 TO 20 ACCOUNT/VENDOR	023/12 DOCUMENT	PO	YEAR/PR TYP S	CHECK RUN CH	ECK	DESCRIPTION
			ACCOUNT TOTAL	545.17		
58072000 632200 000763 KWIK TRIP, INC	113691	0	Gas Purchases 2023 12 INV P	264.74 120623	561935	Fuel for staff vehi
			ACCOUNT TOTAL	264.74		
58072000 632601 000569 GILLIG LLC	115042 115043 115044 115045 115047 115048 115049	0 0 0 0 0	Repair Parts 2023 12 INV P	1,206.50 122723 3,190.86 122723 2,240.40 122723 4,226.10 122723 241.30 122723 1,322.88 122723 162.72 122723	562232 562232 562232 562232 562232 562232	Parts Parts Parts Parts Parts
000691 INTERSTATE POWER SYS	115055	0	2023 12 INV P	3,033.25 122723	562237	Parts
000913 MOHAWK MANUFACTURING	113669	0	2023 12 INV P	915.70 120623	561951	Parts
001595 JX TRUCK CENTER	115051 115053 115092 115093 115094 115096 115105	0 0 0 0 0 0	2023 12 INV P 2023 12 INV P 2023 12 CRM P 2023 12 INV P	175.80 122723 1,309.52 122723 -435.99 010324 1,781.32 010324 2,041.48 010324 1,683.37 010324 1,829.65 010324	562238 562238 562316 562316 562316 562316	Parts Parts return credit Parts Parts Parts Parts
001655 AUTOMOTIVE SUPPLY CO 001655 AUTOMOTIVE SUPPLY CO		0	2023 12 INV P 2023 12 INV P	1,508.58 122723 42.48 010324 1,551.06	562213 562293	Parts & shops suppl Parts
			ACCOUNT TOTAL	26,475.92		
58072000 641700 001595 JX TRUCK CENTER 001595 JX TRUCK CENTER	115106 115107	0	Vehicle Repairs & Maint 2023 12 INV P 2023 12 INV P	386.25 010324 386.25 010324 772.50		Vehicle maintenance Vehicle maintenance
			ACCOUNT TOTAL	772.50		
58072000 641800 000172 BAYCOM, INC.	113670	0	Equip Repairs & Maint 2023 12 INV P	1,721.25 120623	561901	Radio repairs and s
			ACCOUNT TOTAL	1,721.25		



	PERIOD: 2023/12 TO 20			20 —	VEAR /RR TVR	<u> </u>		UECK BUN GUE	CV -	DECCRIPTION
ACCOUN	Γ/VENDOR	DOCUMENT	F	90	YEAR/PR TYP	5		HECK RUN CHE	CK .	DESCRIPTION
58072000 001588	643000 THEDACARE, INC.	113675	C		lth Services 2023 12 INV	Р	83.30	120623	561970	DOT Physical
				A	ACCOUNT TOTAL		83.30			
58072000 000274	645100 CINTAS CORPORATION	114529	C	Laur)	ndry Services 2023 12 INV	Р	94.48	pcard		Mats and uniform cl
				A	ACCOUNT TOTAL		94.48			
				ORG 58	8072000 TOTAL		31,774.22			
58073000 58073000 000446	641600 FAITH TECHNOLOGIES,		307 Bui (Buil	Maintenance ld Repairs & N 2023 12 INV		363.29	122023	562116	whitman remodel pro
000758	KUETTEL'S SEPTIC SER	115109	C)	2023 12 INV	P	425.00	010324	562317	Pump floor pits
				A	ACCOUNT TOTAL		788.29			
	644000 BOB & DAVE'S BOB & DAVE'S	114112 114113	()	v Removal Serv 2023 12 INV 2023 12 INV	P	1,405.00 2,160.00 3,565.00			Snow removal - TC Snow removal - TC
				A	ACCOUNT TOTAL		3,565.00			
	645100 CINTAS CORPORATION CINTAS CORPORATION	114528 114529	()	ndry Services 2023 12 INV 2023 12 INV		147.16 555.08 702.24			Safety supplies and Mats and uniform cl
				A	ACCOUNT TOTAL		702.24			
58073000 001021	680300 WESTWOOD INFRASTRUCT	115041	(ldings 2023 12 INV	Р	4,726.75	122723	562273	Professional servic
003239	IMEG	115039	C)	2023 12 INV	P	2,269.93	122723	562236	Professional Servic
				A	ACCOUNT TOTAL		6,996.68			
	680300 1800 WESTWOOD INFRASTRUCT	113683	C		ldings 2023 12 INV	Р	2,027.00	120623	561980	Prof services 10-1
001283	STAFFORD ROSENBAUM,	115074	2	230132	2023 12 INV	Р	341.00	122723	562259	Transit Center Mult
003170	BRASCO INTERNATIONAL	114671	2	230563	2023 12 INV	Р	68,250.00	122023	562099	Aluminum shelters w
003202	SMA CONSTRUCTION	114616	C)	2023 12 INV	P	406,011.00	122023	562174	VT Whitman Facility



YEAR/PERIOD: 2023/12 TO 2			/542/22 TV		CUECK BUN CUECK	DESCRIPTION
ACCOUNT/VENDOR	DOCUMENT F	°0 '	YEAR/PR TYP S		CHECK RUN CHECK	DESCRIPTION
		A	CCOUNT TOTAL	476,629.00)	
		ORG 580	073000 TOTAL	488,681.22	L	
58074000 58074000 632101 000316 COONEY'S EMBROIDERY	VT 5307 Ope	Unifo)	orms 2023 12 INV F CCOUNT TOTAL	158.00 158.00		010 Uniforms
58074000 632200 001608 GARROW OIL CORPORATE 001608 GARROW OIL CORPORATE		Gas 1 230843 230879	Purchases 2023 12 INV F 2023 12 INV F	23,967.4! 21,506.2 ² 45,473.69	1 122723 5622	022 #1 Ultra Low sulfur 31 #1 Ultra Low sulfur
		A	CCOUNT TOTAL	45,473.69)	
58074000 632602 001926 GOODYEAR TIRE AND RU	J 114114 (Tires	s 2023 12 INV F	2,050.13	3 122023 5621	.24 Tire contract
001996 MATTHEWS TIRE, INC.	115111 ())))	2023 12 CRM F 2023 12 INV F	870.00 168.00 110.00 130.00 100.00	0 120623 5619 0 120623 5619 0 120623 5619 0 120623 5619 0 10324 5623 0 10324 5623 0 10324 5623 0 10324 5623	M42 Dismount refund M42 Tire labor, service M42 Tire repair M42 Tire dismount M42 Tire dismount M521 Tire labor M521 Tire labor M521 Tire labor
003165 BRIDGESTONE	114678	230542	2023 12 INV F	915.48	3 122023 5621	.00 Tire program
		A	CCOUNT TOTAL	4,361.63	L	
58074000 632603 000615 HARTLAND LUBRICANTS 000615 HARTLAND LUBRICANTS 000615 HARTLAND LUBRICANTS	115090	Lubr [.])))	icants 2023 12 INV F 2023 12 INV F 2023 12 INV F	1,441.94	4 010324 5623 0 010324 5623	027 DEF 011 DEF 011 15w40 Oil
		A	CCOUNT TOTAL	7,523.94	1	
58074000 640800 002229 STAR PROTECTION AND	113769	Conti	ractor Fees 2023 12 INV F	9,900.00) 121323 5620	058 November security s
002401 CLEAN POWER, LLC	114118)	2023 12 INV F	4,200.70	122023 5621	.03 Level 1 Bus cleanin
		A	CCOUNT TOTAL	14,100.70)	



YEAR/PERIOD: 2023/12 - ACCOUNT/VENDOR	TO 2023/12 DOCUMENT	PO	YEAR/PR	TYP S	CHECK RUN CHECK DESCRIPTION
58074000 643000 001588 THEDACARE, INC. 001588 THEDACARE, INC. 001588 THEDACARE, INC. 001588 THEDACARE, INC.	113674 113762 114115 114116	0 0 0 0	Health Servi 2023 12 2023 12 2023 12 2023 12	INV P INV P INV P	83.30 120623 561969 DOT Physical 260.95 121323 562062 DOT Physical 235.45 122023 562180 DOT Physical 83.30 122023 562181 DOT Physical 663.00
		ORG	ACCOUNT TO 5 58074000 T		663.00 72,280.94
FUND 580	Valley Transit		TOTAL:		637,293.28

^{**} END OF REPORT - Generated by Debra Ebben **



Memorandum

TO: Fox Cities Transit Commission

FROM: Ron McDonald, General Manager

DATE: January 17, 2024

RE: Authorization to purchase & install Access Control from Faith Technologies

Valley Transit broke ground for the Whitman Ave. rehabilitation and construction in early August. New access control is necessary for this project. Access Control lead-times are extensive. By placing an order well in advance of when it is needed, allows the manufacturer to enter the order into their build schedule. That allows for a greater expectation the access control will be delivered when it is needed.

ANALYSIS

Safety and Security are of paramount importance for Valley Transit staff and customers. As a recipient of Federal Transit Administration funds, Valley Transit is mandated to spend sufficient dollars on safety & security. All City of Appleton and Valley Transit facilities use access control points within facilities. Faith Technologies is the vendor used solely by the City of Appleton for this purpose.

Valley Transit staff completed a sole source justification and cost reasonableness analysis of the proposal received by Faith Technologies.

FISCAL IMPACT

Faith Technologies proposal is \$62,715.00, including delivery and installation. Valley Transit has grant funds and has budgeted sufficiently to purchase this Access Control.

RECOMMENDATION

Staff recommends issuing a purchase order to Faith Technologies equal to \$62,715.00 plus contingency (10%). The project maximum should not exceed \$68,987.



January 10, 2024

RE: City of Appleton - Valley Transit Access Control

Steven J. Schrage:

We would like to thank you for the opportunity to propose a solution for your technology needs. We are pleased to offer the following *T&M NTE* price to provide material and labor to perform the following work at the Valley Transit Facility. Our design criteria is based upon information provided in RFP Documents. We acknowledge receipt of Addendum #1, #2 and #3.

Valley Transit Alt Bid Number A7: Security

Provide material and labor to:

- Pathways as follows
 - J Hooks as needed to properly support the new network cabling
 - Conduit stubs at doors by EC Conduit labeling by EC
- Access Control System
 - Faith to install necessary wiring to support the access control devices at the door
 - Installation of the following devices
 - [16] HID Signo standard card readers
 - [16] Door Contracts
 - [16] REXs
 - [20] Hirsch MELM2 input boards
 - [2] MX-8-N3 Hirsch 8 door controller
 - [1] Hirsch AEB8 8input
 - [1] RREB Hirsch 8output
 - [1] RREB Hirsch expansion board
 - [2] Altronix 8 door power supply
 - [4] Altronix backup battery
 - Initial Programming of system included
 - Connection to door strikes as provided by Div 8 vendor
 - Existing devices at the gates to remain Faith will rewire them to the new network closet
 - Wiring and devices for W. Washington Temp office is included.

Project Cost NTE: \$62,715.00

General Notes:

- There are current lead times on some of the needed materials, lead times will be provided upon ordering of materials per manufacturer standards.
- No tax has been included in pricing

We appreciate the opportunity to submit our proposal and hope to work with you on this project! If you have any questions, concerns, or would like additional information regarding this proposal, please do not hesitate to contact me at 920-785-7949. Sincerely,

FAITH TECHNOLOGIES, INC.
"Specialty Systems Division"

Rich Lembcke Assistant Project Manager General Conditions: Chris Schwanke Project Manager

- This quote is based on current commodity material pricing and availability.
- All labor hours estimated as first shift and regular time.
- Applicable sales/use taxes are not included in the above prices. If you are tax exempt, please return a copy of your exemption certificate with your signed proposal/PO/contract.
- Any changes to the scope of work or materials altered at customer request may be billable.
- By way of submission of this proposal, Faith Technologies reserves its right to negotiate mutually agreeable contract terms as well as review any applicable Prime contract upon award of the project.
- Faith Technologies, as a reseller of any intellectual property that may be contained in this proposal, assumes no liability for any use of the intellectual property which results in an infringement of existing intellectual property and hereby disclaims any claims for liability, damages or attorneys' fees resulting therefrom.
- If applicable to the scope of work, it is the Customers responsibility to accurately mark and provide to Faith Technologies a detailed diagram of any privately owned underground service lines or facilities. Customer is responsible for any damage occurring to unmarked or inaccurately marked privately owned service lines.
- Payments made by credit card will be subject to associated processing fees incurred by transaction.

COVID-19 Addendum

"The pricing on this quotation has been calculated based on current material rates. Due to the volatility of the commodities market, we reserve the right to increase our pricing as needed based on commodities market increase (and availability). The ongoing COVID-19 challenges have had a tremendous impact on industries across the world - the construction industry has certainly not been exempt. Although FTI remains hopeful conditions will fully stabilize in the near future, uncertainty still remains.

With that in mind, as a basis to proceed, notwithstanding anything to the contrary contained in our contract agreement, both parties understand and agree any project delays, suspensions or terminations, whether foreseeable or not, which occur on the project and are not due to the fault or negligence on our part, shall allow us compensation for our demobilization and remobilization costs, along with payment for work performed up to the date of the delay, to include our committed costs we can't cancel, and other costs incurred due to the suspension or termination, and to include overhead and profit. Any delays over a consecutive 30-day period, given the uncertainty of a restart, FTI will require payment of any retainage withheld to date.

FTI will do everything possible to mitigate extra costs but want to make certain we are able to capture costs for our efforts expended on any project. "

Warranty: Faith Technologies will provide warranty support for our installation and craftsmanship for a period of one year. Any work performed outside of the previously defined scope options will be performed on a time and materials basis.

Initial acceptance of desired options below, sign and return.

Valley Transit Alt Bid Number A7: Security

NTE \$62,715.00 (Initial here)

Valley Transit Alt Bid Number A7: Security	NTE	\$62,715.00	(Initial here)
ACCEPTANCE OF PROPOSAL the above prices, specifications Technologies, Inc. to do the work as specified. Payment te Technologies Standard Terms and Conditions.		, ,	, .
PO#:			
Printed Name:		Title:	
Signature:		Date of Acco	eptance:
Please email signed contracts t Confidential, do not distribute wi			

City of Appleton VALLEY TRANSIT INCOME STATEMENT For Eleven Months Ending November 30, 2023

	Month of	Prior	YTD As of	Prior	2023	2023
	November	Year	November	YTD	Amended	% of Total
Description	Actual	November	Actual	November	Budget	Budget
REVENUES	22.020	45.000	600.160	504 546	050.043	70.020/
Bus Fare Revenue	33,938	45,089	609,168	521,516	858,843	70.93%
Paratransit Fare Revenue	35,063	30,908	390,941	331,629	704,430	<u>55.50%</u>
Total Fare Revenue	69,001	75,997	1,000,109	853,145	1,563,273	63.98%
Other Charges for Service	4,643	7,393	69,701	83,670	65,000	107.23%
Other Revenues	7,204	2,235	19,815	33,204	14,000	<u>141.54%</u>
TOTAL REVENUES	80,848	85,625	1,089,625	970,019	1,642,273	<u>66.35%</u>
EXPENSES BY LINE ITEM						
Regular Salaries & Labor pool alloc	215,663	216,437	2,532,313	2,250,630	3,419,523	74.05%
Overtime	39,526	17,078	339,145	279,662	76,131	445.48%
Incentive Pay	-	-	-	-	1,335	0.00%
Other Compensation	-	-	1,954	1,925	-	-
Fringes	90,626	86,483	1,010,413	870,279	1,395,237	72.42%
Unemployment Compensation				3,301		Ξ
Salaries & Fringe Benefits	345,815	319,998	3,883,825	3,405,797	4,892,226	79.39%
Training & Conferences	338	387	16,498	11,302	27,200	60.65%
Employee Recruitment	859	270	10,040	11,818	5,480	183.21%
Office Supplies	245	1,308	7,625	3,849	5,400	141.20%
Subscriptions	43	175	1,325	788	1,020	129.90%
Memberships & Licenses	-	31	13,244	14,525	18,320	72.29%
Postage & Freight	16	20	2,995	1,186	3,700	80.95%
Awards & Recognition	-	-	225	759	930	24.19%
Food & Provisions	-	356	2,098	1,574	1,240	169.19%
Insurance	11,439	10,031	304,518	243,311	222,790	124.12%
Insurance dividend & return of surplus	-	-	(27,981)	(34,713)	-	-
Depreciation Expense	107,647	102,544	1,184,112	1,025,445	1,291,758	<u>91.67%</u>
Administrative Expenses	120,587	115,122	1,514,699	1,279,844	1,577,838	96.00%
Landscape Supplies	_	_	853	928	1,500	56.87%
Shop Supplies & Tools (& misc)	2,003	3,483	28,860	35,708	211,919	13.62%
Printing & Reproduction	531	3,182	23,450	20,261	27,910	84.02%
Uniforms	-	-	2,900	2,191	9,290	31.22%
Gas Purchases	22,496	33,917	428,989	463,446	1,050,500	40.84%
Safety Supplies	446	53	1,191	2,715	500	238.20%
Vehicle & Equipment Parts	1,728	8,530	306,471	238,456	202,559	151.30%
Miscellaneous Equipment	3,997	7,767	14,053	14,673	25,100	55.99%
Signs	-	-	8,895	6,220	12,000	74.13%
Supplies & Materials	31,201	56,932	815,662	784,598	1,541,278	52.92%
Accounting/Audit	_	_	14,375	_	10,000	143.75%
Bank Services	251	415	3,630	3,543	6,680	54.34%
Consulting Services	_	729	-	20,835	-	0.00%
Solid Waste/Recycling	360	304	3,771	3,045	5,430	69.45%
Contractor Fees	195,255	154,017	2,013,206	1,728,338	3,471,877	57.99%
Advertising	5,264	6,812	70,169	26,570	50,309	139.48%
Health Services	377	1,339	11,313	9,692	9,200	122.97%
Snow Removal Services	1,105	-,	51,648	10,701	39,000	132.43%
Laundry Services	661	515	8,322	7,889	15,340	54.25%
Other Contracts/Obligations	15,753	37,386	54,095	77,625	100,790	53.67%
Purchased Services	219,026	201,517	2,230,529	1,888,238	3,708,626	60.14%
Electric	7,893	3,995	48,188	39,479	55,620	86.64%
Gas	989	135	18,218	18,166	23,000	79.21%

City of Appleton VALLEY TRANSIT INCOME STATEMENT For Eleven Months Ending November 30, 2023

	Month of	Prior	YTD As of	Prior	2023	2023
	November	Year	November	YTD	Amended	% of Total
Description	Actual	November	Actual	November	Budget	Budget
Water	369	-	6,545	5,661	7,850	83.38%
Sewer	228	-	3,536	2,808	4,160	85.00%
Stormwater	654		8,563	7,901	10,000	85.63%
Telephone	847	2,489	19,974	12,616	17,700	<u>112.85%</u>
Utilities	10,980	6,619	105,024	86,631	118,330	88.76%
Building/Grounds Repair & Maintenance	-	51	3,263	2,334	-	0.00%
Vehicle Repair & Maintenance	-	860	20,518	13,428	10,050	204.16%
Equipment Repair & Maintenance	533	-	9,142	6,020	9,650	94.74%
FMD Charges & Material	-	7,270	100,872	89,964	142,503	70.79%
Software Support	370	1,399	126,432	115,268	120,097	105.27%
Repairs & Maintenance	903	9,580	260,227	227,014	282,300	92.18%
Total Operating Expenses	728,512	709,768	8,809,966	7,672,122	12,120,598	72.69%
OPERATING INCOME (LOSS)	(647,664)	(624,143)	(7,720,341)	(6,702,103)	(10,478,325)	
NON-OPERATING REVENUES						
Federal Support	-	-	3,367,958	1,606,318	3,560,391	94.60%
State Support	-	-	2,770,400	5,400,258	3,082,885	89.86%
Appleton Support	324,680	275,230	1,827,604	1,669,016	724,810	252.15%
Other Local Support	232,089	551,442	2,622,040	2,574,716	1,899,499	138.04%
Investment Income	-	(3,404)	85,036	(80,618)	12,500	680.29%
Donations	4,167	4,167	55,990	41,873	63,386	<u>88.33</u> %
TOTAL NON-OPERATING REVENUE	560,936	827,435	10,729,028	11,211,563	9,343,471	114.83%
Buildings	445,005	57,976	1,120,749	142,850	8,615,174	13.01%
Machinery & Equipment	-	-	474,535	38,615	-	0.00%
Furniture & Fixtures	-	-	-	-	25,000	0.00%
Vehicles	-	-	-	2,471,395	100,000	0.00%
Capital Expenditures	445,005	57,976	1,595,284	2,652,860	8,740,174	18.25%
NET INCOME (LOSS)	(531,733)	145,316	1,413,403	1,856,600	(9,875,028)	

City of Appleton VALLEY TRANSIT INCOME STATEMENT For Eleven Months Ending November 30, 2023

Description	Month of November Actual	Prior Year November	YTD As of November Actual	Prior YTD November	2023 Amended Budget	2023 % of Total Budget
PURCHASED TRANSPORTATION EXPENSE						
VTII - Disabled	92,534	84,645	1,000,689	894,749	2,052,750	48.75%
VTII - Elderly	3,713	2,303	42,808	24,687	62,480	68.51%
PT - Optional (Sunday)	357	571	3,656	5,284	17,850	20.48%
Outagamie County Demand Response Rural	29,734	28,103	330,462	280,104	289,125	114.30%
Outagamie County Human Services Transportation	-	-	119	2,907	11,900	1.00%
Neenah Dial - A - Ride	4,534	4,944	51,140	41,840	192,423	26.58%
Calumet County Van Service	-	-	24,001	8,093	28,800	83.34%
Connector - Extended Service Hours	30,128	21,836	267,671	243,466	412,000	64.97%
Connector - Extended Service Area	4,223	4,120	54,719	53,045	141,625	38.64%
Downtown Trolley			47,238	10,369	32,554	145.11%
Total Purchased Transportation	165,223	146,522	1,822,503	1,564,544	3,241,507	56.22%



Total Passengers

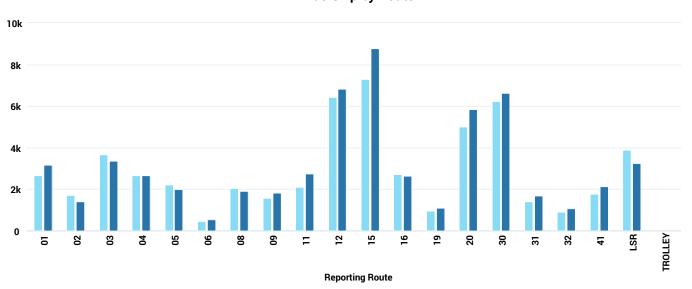
59,364

77% 55,538 change prev. year

Monthly Fare Group Trend

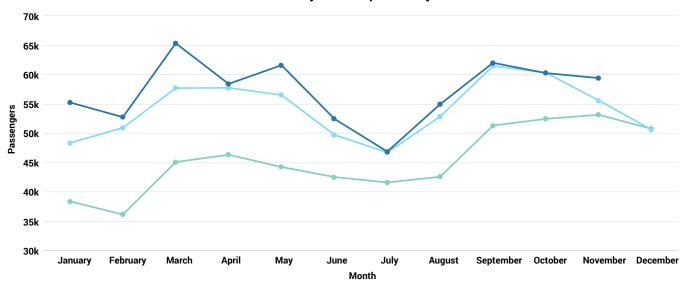
Fare Group Desc	Prior Year	Current ▼	% Change
Passes & Tickets	23,139	26,314	13.7%
AASD	11,558	9,419	-18.5%
Cash	8,339	9,036	8.4%
Transfers	7,065	8,021	13.5%
FVTC	3,765	4,486	19.2%
Free	1,057	1,166	10.3%
Lawrence University	615	922	49.9%

Ridership by Route



2022 2023

Monthly Ridership Trend by Year





Total Passengers

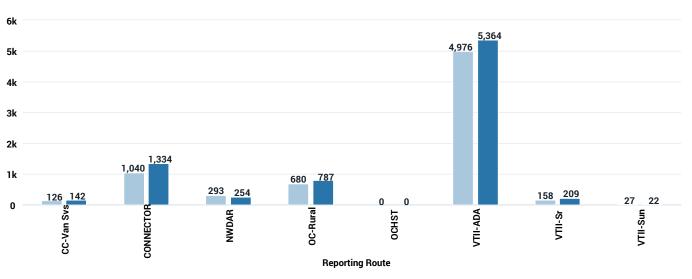
8,112

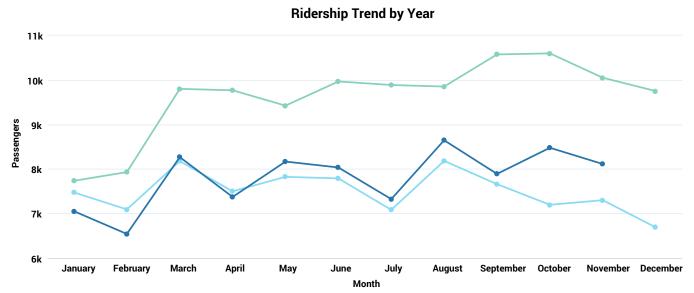
7 11% 7,300 change prev. year

Change in Rides by Program

Reporting Route	Prior Year	Current Year ▼	% Change
VTII-ADA	4,976	5,364	7.80%
CONNECTOR	1,040	1,334	28.27%
OC-Rural	680	787	15.74%
NWDAR	293	254	-13.31%
VTII-Sr	158	209	32.28%
CC-Van Svs	126	142	12.70%
VTII-Sun	27	22	-18.52%
OCHST	0	0	_

Monthly Ridership by Program





■Prior Year ■ Current Year



Total Passengers

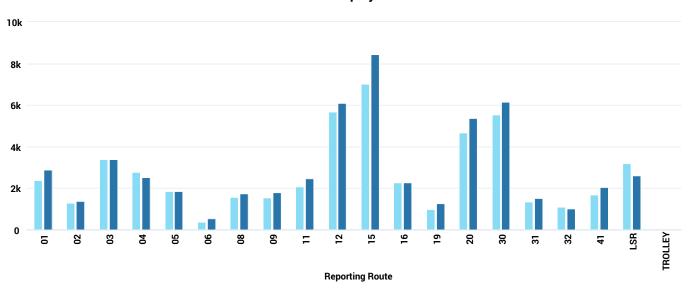
55,216

7 9% 50,558 change prev. year

Monthly Fare Group Trend

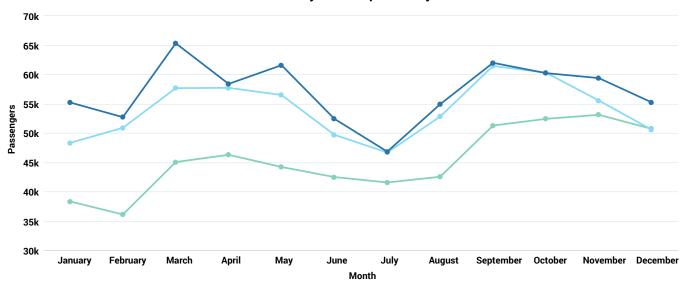
Fare Group Desc	Prior Year	Current ▼	% Change
Passes & Tickets	21,916	25,731	17.4%
Cash	8,130	8,728	7.4%
AASD	9,366	8,201	-12.4%
Transfers	6,902	7,617	10.4%
FVTC	2,994	3,580	19.6%
Free	887	1,002	13.0%
Lawrence University	363	357	-1.7%

Ridership by Route



2022 2023

Monthly Ridership Trend by Year





Total Passengers

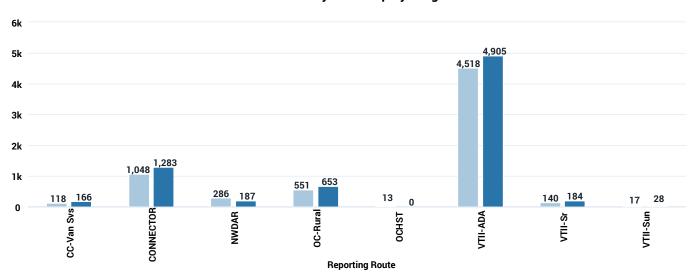
7,406

11% 6,691 change prev. year

Change in Rides by Program

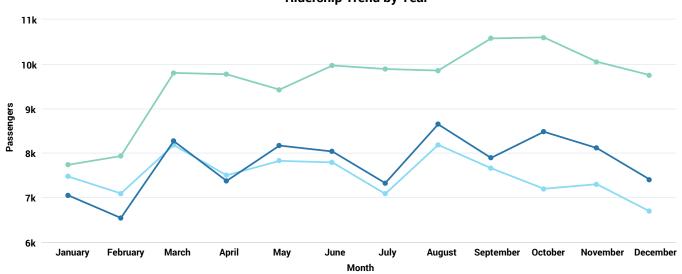
Reporting Route	Prior Year	Current Year ▼	% Change
VTII-ADA	4,518	4,905	8.57%
CONNECTOR	1,048	1,283	22.42%
OC-Rural	551	653	18.51%
NWDAR	286	187	-34.62%
VTII-Sr	140	184	31.43%
CC-Van Svs	118	166	40.68%
VTII-Sun	17	28	64.71%
OCHST	13	0	-100.00%

Monthly Ridership by Program



■ Prior Year ■ Current Year

Ridership Trend by Year



Quarterly KPI - Fixed Route Service, 4th Quarter 2023



Reliability



On time performance is a primary measure of service reliability. A bus is on time if it departs a route's scheduled time point between one minute early and five minutes late. This graph shows the monthly percentage of stops on time.

Formula = (on time stops/total stops)

Monthly Benchmark/Target: >90%

*based on industry data

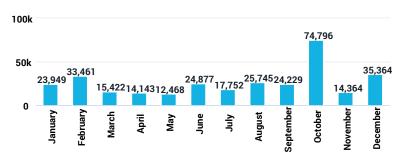
The goal is to minimize bus repair road calls through preventative maintenance and asset management. This graphs shows the average frequency of major system failures. A major system failure is a road call that requires replacement of a bus in service due to an issue that is a safety hazard or when vehicle movement is restricted or disabled.

Formula = (total miles/# of failures)

Monthly Benchmark/Target: >7,500 miles

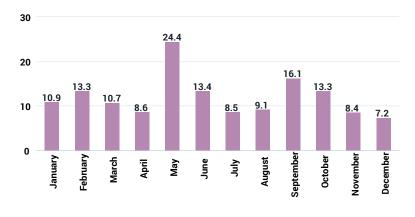
*based on industry data

Total Miles between Major System Failures



Quality

Complaints per 100K Rides



The focus is to provide quality service and respond to feedback in a timely manner. This graph shows the monthly rate of complaints per 100,000 rides

Formula = (complaints/rides)X100,000

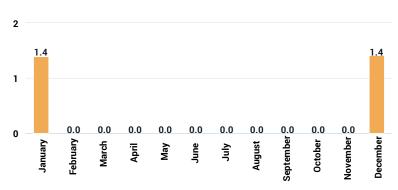
Monthly Benchmark/Target: <11.1

*based on prior year average

^{1.} July-August OTP data was not available during a hardware and software transition to a new automatic vehicle location system vendor in summer 2023. Under the new system, the OTP decreased due to improved data and inclusion of coverage routes. Road construction, weather, traffic and other operational conditions are additional factors that impact system-wide OTP.

Safety

Reportable Events per 100K Miles



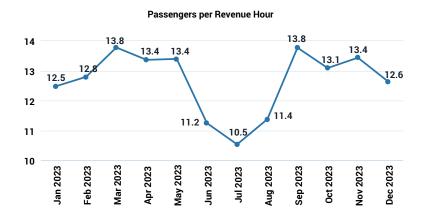
The goal is to provide safe service and minimize the likelihood of all accidents. This graph provides the rate of reportable safety & security events on transit property or involving revenue vehicles per 100K miles. Reportable events, as defined by the National Transit Database, include: injuries requiring immediate medical attention away from scene; property damage exceeding \$25,000; collisions when vehicle is towed away; evacuation; or fatalities.

Formula = (events/total miles)X100,000

Monthly Benchmark/Target: <1

*based on safety goals

Productivity



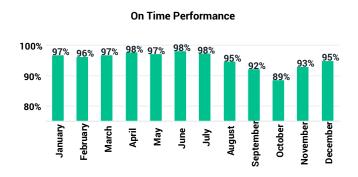
The goal is to increase ridership and community mobility. This graph shows the monthly ratio of rides to revenue hours. This is an industry standard KPI for measuring service productivity. Formula = (rides/revenue hours)

Monthly Benchmark/Target: >11.9

*based on prior year average



Reliability



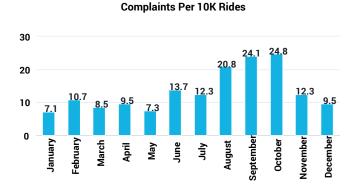
On time performance is a key measure of service reliability. A VTII vehicle is on time if it arrives for pick-up within 30-minute window. The window is 15 minutes before and after the scheduled pick-up time. This metric shows the monthly percentage of trips on time.

Formula = (on time trips/total trips)

Monthly Benchmark/Target: >90%

*based on industry data

Quality



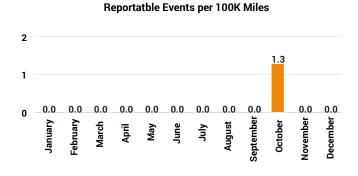
The goal is to provide quality service and respond to feedback in a timely manner. This graph shows the monthly rate of complaints per 10,000 rides.

Formula = (complaints/rides)X10,000

Monthly Benchmark/Target: <27.8

*based on prior year average

Safety

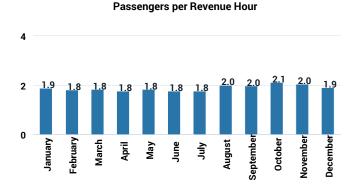


The goal is to provide safe service and minimize the likelihood of all accidents. This graph provides the rate of reportable safety & security events on transit property or involving revenue vehicles per 100K miles. Reportable events, as defined by the National Transit Database, include: injuries requiring immediate medical attention away from scene; property damage exceeding \$25,000; collisions when vehicle is towed away; evacuation; or fatalities. Formula = (events/total miles)X10,000

Monthly Benchmark/Target: <1

*based on safety goals

Productivity



The goal is to increase community mobility and access. This graph shows the monthly ratio of rides to revenue hours. This is an industry standard for measuring service productivity.

Formula = (rides/revenue hours)

Monthly Benchmark/Target: >1.6

*based on prior year average