

City of Appleton

Meeting Agenda - Final

Community & Economic Development Committee

Wednes	sday, August 9, 2	023	6:30 PM	Council Chambers, 6th Floor		
1.	Call meetin	g to order				
2.	Pledge of Allegiance					
3.	Roll call of membership					
4.	Approval of minutes from previous meeting					
	<u>23-0938</u>	CEDC Minutes	s from 7-26-23			
		<u>Attachments:</u>	CEDC Minutes 7-26-23.pdf			
5.	Public Hearing/Appearances					
6.	Action Items					
	<u>23-0664</u>	Resolution #6- Municipal Cod	-R-23, Addition of Bird Safe Glas de	ss requirements to Appleton		

<u>Attachments:</u> #6-R-23 Bird Safe Glass Resolution-Final.pdf Resolution 6-R-23 Bird Friendly Glass Response.pdf

7. Information Items

23-0893 Community & Economic Development Department Mid-Year 2023 Budget Report <u>Attachments:</u> 2023 Mid Year Report Comm Econ Dev Dept.pdf

8. Adjournment

Notice is hereby given that a quorum of the Common Council may be present during this meeting, although no Council action will be taken.

Any questions about items on this meeting are to be directed to Kara Homan, Director, Community and Economic Development Department at 920-832-6468.

Reasonable Accommodations for Persons with Disabilities will be made upon Request and if Feasible.



Meeting Minutes - Final

Community & Economic Development Committee

Wednesday, July 26, 2023		6:30 PM	Council Chambers, 6th Floor
1.	Call meeting to	order	
		Chair Fenton called the meeting to order at 6:30 p.m.	
2.	Pledge of Allegi	ance	
3.	Roll call of mem	bership	
	P	resent: 4 - Fenton, Del Toro, Thyssen and Wolff	
	Ex	ccused: 1 - Jones	
4.	Approval of min	Others present: Alderperson Katie Van Zeeland, District #5 utes from previous meeting	
4.		ates from previous meeting	
	<u>23-0881</u>	CEDC Minutes from 7-12-23	
		Attachments: CEDC Minutes 7-12-23.pdf	
		Del Toro moved, seconded by Wolff, that the Minutes Motion carried by the following vote:	s be approved. Roll Call.
		Aye: 4 - Fenton, Del Toro, Thyssen and Wolff	
	E>	cused: 1 - Jones	
5.	Public Hearing/	Appearances	
6.	Action Items		

<u>23-0882</u>	Request to approve a variance to the Deed Restrictions and Covenants to allow for an approximately 3,120 square foot truck maintenance facility on the approximately 16 acres of the approximately total 30 acres under contract for Lot 26 (Tax Id #31-9-5712-26), Lot 27 (Tax Id #31-9-5712-27), Lot 28 (Tax Id #31-9-5712-28) and Lot 29 (Tax Id #31-9-5712-29) Southpoint Commerce Park Plat No. 3 and Tax Id #31-9-5712-00 for Hayden Properties, LLC (an entity of F Street Development)					
	Attachments:	Hayden Properties LLC Variance Request Memo 7-26-23.pdf				
		Variance Request Email From F Street 7-13-23.pdf				
		C1.0 SITE PLAN (R3-FP)_Hayden Properties Request.pdf				
		C1.1 OVERALL SITE PLAN (R3-FP) Hayden Properties Request.pdf				
		SPCP Deed Restrictions.pdf				
		F Street Subject Area Map.pdf				
		d, seconded by Thyssen, that the Report Action Item be for approval. Roll Call. Motion carried by the following vote:				
	Aye: 4 - Fe	nton, Del Toro, Thyssen and Wolff				
I	Excused: 1 - Jor	nes				
23-0883 Request to amend the Development Agreement with 318 College LLC to extend the completion date for a period of an additional six months for improvements and redevelopment of the property loca 318 W. College Avenue (the Park Central Property) in Tax Increm Financing District No. 11						
	Attachments:	318 College Ave LLC DA Extension Memo 7-26-23.pdf				
		Request from 318 College Ave LLC to Amend DA 7-18-23.pdf				
		Park Central - Dev Agr 1st Amendment RECORDED.pdf				
		Park Central - Dev Agrm - RECORDED.pdf				
	-	d, seconded by Del Toro, that the Report Action Item be for approval. Roll Call. Motion carried by the following vote:				
	Aye: 4 - Fe	Aye: 4 - Fenton, Del Toro, Thyssen and Wolff				
Excused: 1 - Jones						
<u>23-0905</u>	Resolution #8-R-23 Creating Appleton Conservancy Park					
	<u>Attachments:</u>	#8-R-23 Appleton Conservancy Park Resolution .pdf				
		seconded by Thyssen, that the Report Action Item be for approval. Roll Call. Motion carried by the following vote:				
Aye: 4 - Fenton, Del Toro, Thyssen and Wolff						

Excused: 1 - Jones

7. Information Items

8. Adjournment

Del Toro moved, seconded by Wolff, that the meeting be adjourned at 6:45 p.m. Roll Call. Motion carried by the following vote:

Aye: 4 - Fenton, Del Toro, Thyssen and Wolff

Excused: 1 - Jones

RESOLUTION #6-R-23

Addition of Bird Safe Glass requirements to Appleton Municipal Code

SUMMARY resolution to add language to the Municipal building code which requires all future construction to analyze and address bird strike risk of large reflective glass surfaces, and also directs the City to evaluate and remediate existing window surfaces on public buildings which meet a certain threshold for bird strike risk and apply reasonable safely measures to these surfaces by 2025.

Submitted By: Alderperson Schultz - District 9, Alderperson Meltzer - District 2, Alderperson Del Toro, District 4.

Date: June 7, 2023

Referred To: Community & Economic Development Dept., Parks, Recreation & Facilities Dept. & Legal Services Dept.

WHEREAS, according to the Audubon Society, up to a billion birds die annually from collisions with windows in our buildings, with research showing that between 54-76% of window collisions are fatal, and;

WHEREAS, such deaths are entirely avoidable by incorporating bird-friendly glass, glass films which are readily available, affordable and nearly impossible to distinguish by humans, while being almost completely safe for birds, and

WHEREAS, the City of Appleton was designated a official Bird City in 2017 and has been recognized for its continuing work to support and sustain urban avian populations, and

WHEREAS, a significant number of urban commercial and residential buildings in Appleton incorporate large panes of glass with the capacity to injure or kill birds at a time when bird-friendly glass and glass film alternatives are widely available, yet may not have been available, considered cost-prohibitive or not even considered during construction, and

WHEREAS, on Aug. 4, 2020, the Madison Common Council unanimously adopted Wisconsin's first birdfriendly building ordinance which requires large new construction and expansion projects to use birdsafe strategies and materials, a template for developing bird-safe glass ordinance language, (Addendum A), now, therefore

BE IT RESOLVED, that the City of Appleton is hereby directed to develop and adopt new ordinance language to incorporate bird-safe glass building requirements and define acceptable window glass or glass treatments for any new construction of façades with a certain percentage of window area, and

BE IT FURTHER RESOLVED, that the City of Appleton include educational language on its website to inform and compel non-public entities, businesses and urban residential housing managers and owners whose existing buildings have glass panes which meet the bird-strike risk criteria, to do the same, and

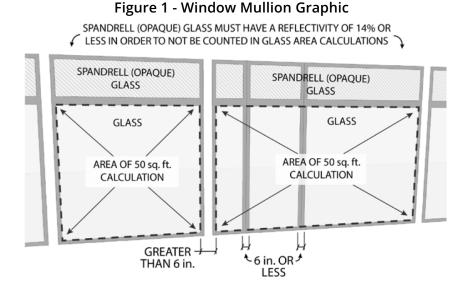
BE IT FURTHER RESOLVED, that the City of Appleton evaluate and identify all public buildings with existing glass panes at heights and of surface areas which pose a danger for birds and then apply glass safety films or other bird-strike abatement measures over time:

a. Anytime such a window is replaced in an existing building, it should be replaced with birdfriendly glass or treated with a glass film or abatement application alternative;

b. All such windows must be retrofired using bird-friendly glass or alternatives by 2025.

Alder Schultz - District 9 Alder Meltzer – District 2 Alder DelToro – District 4 28.129 - BIRD-SAFE GLASS REQUIREMENTS.

- (1) <u>Statement of Purpose</u>. The Bird-Safe Glass Requirements in this section are intended to reduce the heightened risk for bird collisions with glass on specified building designs and configurations.
- (2) <u>Applicability</u>. Subsection (4) applies to all exterior construction and development activity, including the expansion of existing buildings and structures, as specified therein.
- (3) <u>Measuring Glass Area</u>. Under this Ordinance, glass area shall be measured as one (1) continuous panel of glass or other transparent material, or a set of two (2) or more such panels divided by mullions of six (6) inches in width or narrower. Panels surrounded on all sides by solid walls or mullions wider than six (6) inches shall be considered individual windows. Spandrel or opaque glass with reflectivity of 14% or less shall not be included in the calculation of glass area. See Revised Figure 1. (Am by <u>ORD-21-00073</u>, 11-17-21)



- (4) <u>Bird-Safe Glass Treatment Requirements</u>. Glass areas on the following buildings or structures shall be treated to reduce the risk of bird collisions by incorporating a pattern of visual markers that are either: a) dots or other isolated shapes that are ¼" in diameter or larger and spaced at no more than a two-inch (2") by two-inch (2") pattern; or b) lines that are ¼" in width or greater and spaced no more than 2" apart; low reflectance opaque materials; building-integrated structures like non-glass double-skin facades, metal screens, fixed solar shading, exterior insect screens, and other features that cover the glass surface; or other similar mitigation treatments approved by the Zoning Administrator.
 - (a) <u>Buildings or structures over 10,000 square feet</u>. For any building or structure over 10,000 square feet in size (floor area of above-grade stories), bird-safe glass treatment is required as follows:
 - 1. For building façades where the first sixty (60) feet (see REVISED Figure 2) from grade

are comprised of greater than or equal to fifty percent (50%) glass:

- a. At least eighty-five percent (85%) of the glass must be treated; and
- b. All glass within fifteen (15) feet of a building corner must be treated when see through or fly through conditions exist. See Figure 3.
- 2. For building façades where the first sixty (60) feet from grade are comprised of less than fifty percent (50%) glass:
 - a. At least eighty-five percent (85%) of the glass on glass areas fifty (50) square feet or over must be treated; and
 - b. Of all glass areas over fifty (50) square feet, any glass within fifteen (15) feet of a building corner must be treated.
- 3. All glass railings must be treated.
- 4. All glass on enclosed building connections shall be treated up to sixty (60) feet abovegrade.
- (b) <u>Sky-bridges</u>. For buildings and structures of any size, all glass on above-ground bridges must be treated.
- (c) <u>At-grade glass</u>. For buildings and structures of any size, all at-grade glass features such as sound walls or glass screens must be treated."
- (5) This Ordinance shall become effective on October 1, 2020.


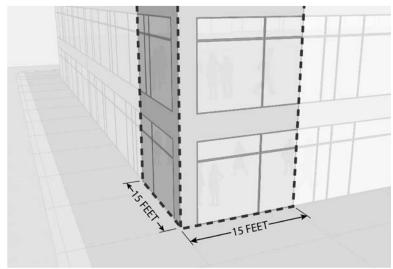


Figure 2 - 60 ft. Graphic





(Cr. by <u>ORD-20-00069</u>, 8-14-20)



OFFICE OF THE MAYOR Jacob A. Woodford 100 North Appleton Street Appleton, Wisconsin 54911 Phone: (920) 832-6400 Email: Mayor@Appleton.org

то:	Ald. Denise Fenton; Community and Economic Development Committee Chair
FROM:	Mayor Jacob A. Woodford
DATE:	July 24, 2023
RE:	Resolution 6-R-23 – Bird Safe Glass

Resolution 6-R-23 – Bird Safe Glass was introduced at Council on June 7, 2023 and referred to staff for review. While multiple departments were consulted on this Resolution, the enclosed memorandum from Attorney Behrens provides the clearest and most pertinent information for the committee's consideration. Additionally, enclosed you will find an analysis of exterior glazing of City of Appleton-owned facilities with respect to some of the parameters of the proposed regulations.

Given the legal challenges similar legislation faces in the State of Wisconsin, staff were directed to minimize the scope of impact analysis to mitigate waste of taxpayer resources. There are also unanswered questions about the current impact of architecture and glass across the municipality that are beyond the capacity, expertise, and arguably the role of our local government. Should the Council decide to proceed with this legislation, provision will need to be made for external consultation as well as, eventually, mitigation of existing conditions in municipal buildings (which, alone is estimated at a minimum of \$25,000 based on the provisions of the Resolution).

Customarily, and in keeping with Council rules, Resolution concepts are reviewed with staff prior to introduction. Council Rule 4 states that "council members are encouraged to work with staff before introducing Resolutions in order to ensure that Resolutions are well-researched and ready for debate."

While authors of 6-R-23 did discuss the concept with staff in early 2023, the Resolution was drafted and submitted despite feedback on pending litigation and potential problems with the example legislation cited. Whether the intent of Rule 4 was met in this case is a matter for the Council to decide, however, it is evident that the legislative process was initiated without regard for the counsel provided by staff.

This Resolution is referred to Council via the Community and Economic Development Committee, with the enclosed exhibits to aid in your consideration. Our recommendation is to, at a minimum, hold this item until the legality of the legislation is settled.



LEGAL SERVICES DEPARTMENT

Office of the City Attorney

100 North Appleton Street Appleton, WI 54911 Phone: 920/832-6423 Fax: 920/832-5962

TO:	Mayor Jacob A. Woodford
FROM:	Christopher R. Behrens, City Attorney
DATE:	July 18, 2023
RE:	Resolution #6-R-23 – Addition of Bird Safe Glass Requirements to Appleton Municipal Code

This resolution was introduced on June 7, 2023 and referred to various City departments for review and comment, including the Legal and Administrative Services Department. The resolution directs, among other things, that new ordinance language be developed and adopted "to incorporate bird-safe glass building requirements and define acceptable window glass or glass treatments for any new construction of facades with a certain percentage of window area." The resolution's authors include the City of Madison's Bird-Safe Glass Requirements ordinance as an example.

Currently the Madison ordinance is facing a legal challenge that has made its way to the Court of Appeals. The matter has been briefed, but a decision hasn't been issued as of the date of this memo. It is advisable to wait for direction from the courts as the challenges to the ordinance's legality may have merit.

One challenge is that imposing glass requirements such as these is not statutorily permissible. Cities are prohibited from adopting a local-specific commercial building code, unless it is in *strict conformity* with the statewide code. *Wis. Stat.* 101.02(7r)(a). As a result, since local-specific building codes are prohibited, the legislature made DSPS's Commercial Building Code a uniform statewide building code. For a local ordinance to "strictly conform" it must not be "additional or more restrictive" than the DSP-adopted Commercial Building Code. *Wis. Admin. Code Sec.* SPS361.03(5)(a)1. The argument is that a local bird-safe glass requirement is additional to, and more restrictive than, the state-wide code contrary to the strict conformity standard.

Another challenge relates to whether the bird-safe glass ordinance is part of the zoning code as opposed to a building code. Madison frames its bird-safe glass ordinance as a zoning code which would avoid strict conformity requirements of local building regulations. Relying on a recent Wisconsin Supreme Court decision that identifies multiple characteristics required of a zoning regulation, the challengers address these characteristics arguing that Madison's ordinance lacks most, if not all, of the characteristics of a typical zoning ordinance. In other words, the argument is that calling the bird-safe glass ordinance a zoning ordinance doesn't make it so and therefore, it's a building regulation subject to strict conformity. My recommendation is to pause any action on this matter until the courts (the Court of Appeals and Supreme Court assuming the matter is further appealed) have weighed in on whether such regulations are legally permissible.

A23-0518

CITY OF APPLETON BIRD FRIENDLY GLASS REVIEW

SITE	ADDRESS	YEAR BUILT	SQ. FT.			>50% GLASS <50% GI	ASS GLASS CORNER(S)	NOTES	
Fire Station #1	700 N. Drew St., 54911	1965	Fire Dep 42,159	artment Facilities X		x		Mullions greater than 6".	
Fire Station #2	1801 S. Matthias St., 54915	1982	8,280	~		~			
Fire Station #3	801 W. Grove St., 54915	1991	9,643						
Fire Station #4	724 E. Greenfield St., 54911	1961	9,130		L				
Fire Station #5	1701 W. Brewster St., 54914	1991	9,643		l				
Fire Station #6 Fire Station #6 - Garage	4930 N. Lightning Dr., 54913 4930 N. Lightning Dr., 54913	2001 2001	13,360 1,200	x	l	X		No windows greater than 50 sq. ft.	
Fire Station #6 - Training Tower	4930 N. Lightning Dr., 54913	2001	3,132		l				
×.								•	
City Hall (1st, 5th and 6th floors of City Center)	100 N. Appleton St., 54911	1960	56,562	x	х	x		Need to verify mullion sizes.	
City Hall Dance Studios Municipal Services Building	2625 E. Glendale Ave., 54911	Leased 1966	<u>6,344</u> 140,403	x	l	x		No windows greater than 50 sq. ft.	
Parks, Recreation & Facilities Management	1819 E. Witzke Blvd.	1981	39,560	x		x		No windows greater than 50 sq. ft.	
Police Station	222 S. Walnut St., 54911	2009	63,144	x		x		No windows greater than 50 sq. ft.	
Police Station Parking Deck	222 S. Walnut St., 54911	2009	49,920	х		X		No windows	
Public Library	225 N. Oneida St., 54911	1981	98,609	х	Х	X		New library.	
Reid Golf Course Clubhouse	1100 E. Fremont St., 54915	1941	5,539		l				
Reid Golf Course Maintenance Facility Reid Golf Course Storage Facility	1200 E. South St., 54915 1100 E. Fremont St., 54915	1992 1992	7,829		┝────				
Reid Golf Course Pumphouse	1100 E. Fremont St., 54915	2007	224						
Reid Golf Course Rain Shelters	1100 E. Fremont St., 54915	2007							
Transit Center	100 E. Washington St., 54911	1989	5,717						
Valley Transit	801 S. Whitman Ave., 54914	1982	41,783	Х	L	х		No windows greater than 50 sq. ft.	
				ities Facilities					
Wastewater Treatment Plant Water Treatment Plant	2006 E. Newberry St., 54915 2281 Manitowoc Rd., 54952, Menash	1976 2002	280,469 173,232	X X	х	x x		No windows greater than 50 sq. ft.	
Water Treatment Plant Lake Station	N8742 Fire Lane 1, 54952, Menasha	2002	1/3,232	^		× ×			
North Water Tower	6721 N. Ballard Rd., 54913	2002	1,491						
Glendale Water Tower	3300 E. Glendale Ave., 54911	2016							
				rks Storage Facilities					
Storage for Street Materials & Chips	2625 E. Glendale Ave., 54911	1969	10,275	x	l	x		No windows.	
Salt Storage Dome Salt Storage	2626 E. Glendale Ave., 54911 2627 E. Glendale Ave., 54911	2001 1971	7,854		l				
Salt Storage Frame Storage/Oil Storage Tanks	2627 E. Glendale Ave., 54911 2627 E. Glendale Ave., 54911	1971	6,840						
Storage (Wood Frame, Metal Clad)	2628 E. Glendale Ave., 54911	1991	240						
Yardwaste Facility- Glendale	2629 E. Glendale Ave., 54911	1998	240		[
Yardwaste Facility- Whitman	701 S. Whitman Ave., 54914	2010							
				ing Structures		1 1	1	1	
Red Ramp (Midtown Ramp)	134 S. Superior St., 54911		496,000	X	 	x		No windows.	
Green Ramp (Washington St. Ramp) Yellow Ramp (East Ramp)	315 W. Washington St., 54911 130 E. Washington St., 54911		207,000 273,000	X X	v	X X	x	No windows. Skywalk and corners.	
	150 E. Washington St., 54911			aneous Facilities	^	^	^	Skywark and corners.	
Vulcan Hydro Electric Plant	530 S. Vulcan St., 54915	1882	150						
Mackville Storage Facility	W4915 CTH-O, 54913								
Lawe street Bridge Tender			576						
Olde Oneida Bridge Tender			576		L				
Este David			Aqu	atics Facilities		1 1			
Erb Pool Bath house	1800 N. Morrison St., 54911	2017	8,633						
Pool Equipment building		2017	2,713						
Mead Pool Bathhouse & Pumphouse	1430 E. John St., 5415	1992	15,710	X		X		No windows greater than 50 sq. ft.	
				rks Facilities					
Alicia Park Pavilion	1301 W. Cedar St., 54914	1977	1,008		L				
Appleton Memorial Park Concession Facility Appleton Memorial Park Electrical Service	1620 E. Witzke Blvd., 54911 1620 E. Witzke Blvd., 54911	1974 1987	6,724 1,440						
Appleton Memorial Park Amphitheater	1620 E. Witzke Blvd., 54911								
Appleton Memorial Park Observation Deck									
Appleton Memorial Park Equipment Storage Facility	1620 E. Witzke Blvd., 54911	1987 1983	1,190 560						
	1620 E. Witzke Blvd., 54911 1620 E. Witzke Blvd., 54911		1,190						
Appleton Memorial Park Restroom Facility	1620 E. Witzke Blvd., 54911 1620 E. Witzke Blvd., 54911	1983 2012 2014	1,190 560 864 830						
Appleton Memorial Park Restroom Facility City Park Pavilion	1620 E. Witzke Blvd., 54911 1620 E. Witzke Blvd., 54911 500 E Franklin St., 54911	1983 2012 2014 1952	1,190 560 864 830 560						
Appleton Memorial Park Restroom Facility City Park Pavilion Colony Oaks Park Pavilion	1620 E. Witzke Blvd., 54911 1620 E. Witzke Blvd., 54911 500 E Franklin St., 54911 801 N. Briarcliff Dr., 54915	1983 2012 2014 1952 1982	1,190 560 864 830 560 1,008						
Appleton Memorial Park Restroom Facility City Park Pavilion Colony Oaks Park Pavilion Derks Park Pavilion	1620 E. Witzke Blvd., 54911 1620 E. Witzke Blvd., 54911 500 E Franklin St., 54911 801 N. Briarcliff Dr., 54915 3220 E. Guyette St., 54915	1983 2012 2014 1952 1982 2004	1,190 560 864 830 560 1,008 1,456						
Appleton Memorial Park Restroom Facility City Park Pavilion Colony Oaks Park Pavilion	1620 E. Witzke Blvd., 54911 1620 E. Witzke Blvd., 54911 500 E Franklin St., 54911 801 N. Briarcliff Dr., 54915	1983 2012 2014 1952 1982	1,190 560 864 830 560 1,008						
Appleton Memorial Park Restroom Facility City Park Pavilion Colony Oaks Park Pavilion Derks Park Pavilion Einstein Park Pavilion	1620 E. Witzke Blvd., 54911 1620 E. Witzke Blvd., 54911 500 E Franklin St., 54911 801 N. Briarcliff Dr., 54915 3220 E. Guyette St., 54915 3200 N. Durkee St., 54911 1800 N. Morrison St., 54911 65 Pheasant Ct., 54915	1983 2012 2014 1952 1982 2004 1977 1950, 2017 1987	1,190 560 864 830 560 1,008 1,456 386 3,057 1,008						
Appleton Memorial Park Restroom Facility City Park Pavilion Colony Oaks Park Pavilion Derks Park Pavilion Einstein Park Pavilion Erb Park Pavilion Green Meadows Park Pavilion Highview Park Pavilion	1620 E. Witzke Blvd., 54911 1620 E. Witzke Blvd., 54911 500 E. Franklin St., 54913 801 N. Briarcliff Dr., 54915 3220 E. Guyette St., 54915 3200 N. Durkee St., 54911 1800 N. Morrison St., 54911 65 Pheasant Ct., 54915 100 W. Wayfarer Ln., 54913	1983 2012 2014 1952 2004 1977 1950, 2017 1950, 2017 1987 2000	1,190 560 864 830 1,008 1,456 386 3,057 1,008 1,200						
Appleton Memorial Park Restroom Facility City Park Pavilion Derks Park Pavilion Derks Park Pavilion Einstein Park Pavilion Erb Park Pavilion Green Meadows Park Pavilion Highview Park Pavilion Hoover Park Pavilion	1620 E. Witzke Blvd., 54911 1620 E. Witzke Blvd., 54911 500 E. Frankin St., 54913 801 N. Briarcliff Dr., 54915 3220 E. Guyette St., 54915 3200 N. Durke St., 54911 1800 N. Morrison St., 54911 165 Pheasant Ct., 54915 100 W. Wayfarer Ln., 54913 100 E. Roeland Ave., 54915	1983 2012 2014 1952 2004 1987 1950, 2017 1950, 2017 1957 2000 1997	1,190 560 864 830 550 1,008 1,456 386 3,057 1,008 1,200 288						
Appleton Memorial Park Restroom Facility City Park Pavilion Derks Park Pavilion Derks Park Pavilion Einstein Park Pavilion Erb Park Pavilion Green Meadows Park Pavilion Highview Park Pavilion Hoover Park Pavilion Jaycee Park Pavilion	1620 E. Witzke Blvd., 54911 1620 E. Witzke Blvd., 54911 500 E Franklin St., 54911 801 N. Briarcliff Dr., 54915 3220 E. Guyette St., 54915 3200 N. Durkee St., 54911 1800 N. Morrison St., 54911 65 Pheasant Ct., 54915 100 W. Wayfarer Ln., 54913 600 E. Releand Ave., 54915 1200 S. Jefferson St., 54915	1983 2012 2014 1952 2004 1982 2004 1977 1950, 2017 1950, 2017 1987 2000 1997 1981	1,190 560 884 830 1,008 1,456 386 3,057 1,008 1,200 288 792						
Appleton Memorial Park Restroom Facility City Park Pavilion Colony Oaks Park Pavilion Derks Park Pavilion Erb Park Pavilion Green Meadows Park Pavilion Highview Park Pavilion Hoover Park Pavilion Jaycee Park Pavilion Janes Park Pavilion	1620 E. Witzke Blvd., 54911 1620 E. Witzke Blvd., 54911 1620 E. Witzke Blvd., 54911 801 N. Briarcliff Dr., 54915 3220 E. Guyette St., 54911 3200 N. Dwrison St., 54911 1800 N. Morrison St., 54911 165 Pheasant Ct., 54915 100 W. Wayfarer Ln., 54913 660 E. Roeland Ave., 54915 1200 S. Jefferson St., 54915 301 W. Lawrence St., 54911	1983 2012 2014 1952 2094 1977 1950, 2017 1950, 2017 1957, 2000 1997 1981 1983	1,190 560 864 330 1,008 1,456 386 3,057 1,008 1,200 288 8 792 1,460						
Appleton Memorial Park Restroom Facility City Park Pavilion Derks Park Pavilion Derks Park Pavilion Einstein Park Pavilion Erb Park Pavilion Green Meadows Park Pavilion Highview Park Pavilion Hoover Park Pavilion Jaycee Park Pavilion	1620 E. Witzke Blvd., 54911 1620 E. Witzke Blvd., 54911 1620 E. Witzke Blvd., 54911 800 F. Franklin St., 54913 320 D. Lordwee St., 54911 1800 N. Morrison St., 54911 1800 N. Morrison St., 54911 1800 N. Morrison St., 54911 100 W. Wayfarer Ln., 54913 600 E. Roeland Ave., 54915 1200 S. Jefferson St., 54915 301 W. Lawrence St., 54911 2315 N. Nicholas St., 54914	1983 2012 2014 1952 2004 1982 2004 1977 1950, 2017 1950, 2017 1987 2000 1997 1981	1,190 560 884 830 1,008 1,456 386 3,057 1,008 1,200 288 792						
Appleton Memorial Park Restroom Facility City Park Pavilion Colony Oals Park Pavilion Derks Park Pavilion Einstein Park Pavilion Erb Park Pavilion Green Meadows Park Pavilion Highview Park Pavilion Hoover Park Pavilion Jaycee Park Pavilion Jones Park Pavilion	1620 E. Witzke Blvd., 54911 1620 E. Witzke Blvd., 54911 1620 E. Witzke Blvd., 54911 800 F. Franklin St., 54911 801 N. Briarcliff Dr., 54915 3200 N. Durke St., 54911 1800 N. Morrison St., 54911 65 Pheasant Ct., 54915 100 W. Wayfarer Ln., 54913 660 E. Roeland Ave, 54915 1200 S. Jefferson St., 54914 301 W. Lawrence St., 54911 2315 N. Nicholas St., 54914 401 N. Douglas St., 54914 1920 S. Matthias St., 54915	1983 2012 2014 1952 1982 2004 1977 1950, 2017 1950, 2017 1987 2000 1997 1981 1983 2,??	1,190 560 864 830 560 1,008 386 3,057 1,008 1,200 2,88 792 1,460 2,000						
Appleton Memorial Park Restroom Facility City Park Pavilion Derks Park Pavilion Derks Park Pavilion Einstein Park Pavilion Erb Park Pavilion Frb Park Pavilion Highview Park Pavilion Hoover Park Pavilion Jaycee Park Pavilion Jones Park Pavilion Linwood Park Pavilion Linwood Park Pavilion Lions Park Pavilion	1620 E. Witzke Blvd., 54911 1620 E. Witzke Blvd., 54911 1620 E. Witzke Blvd., 54911 800 F. Franklin St., 54911 801 N. Briarcliff Dr., 54915 3200 N. Durke St., 54911 1800 N. Morrison St., 54911 1800 N. Morrison St., 54911 160 W. Wayfarer Ln., 54913 160 C. Roeland Ave., 54915 301 W. Lawrence St., 54915 301 W. Lawrence St., 54914 401 N. Douglas St., 54914 402 N. Mothias St., 54914 1920 S. Mathias St., 54914	1983 2012 2014 1952 2004 1977 1950, 2017 1950, 2017 1957 2000 1997 1983 ??? 1998 1971 2007	1,190 560 864 830 1,008 1,456 3,057 1,008 1,200 2,88 7,92 2,1,460 2,000 1,428 1,008 2,000 2,000 1,428 1,008						
Appleton Memorial Park Restroom Facility City Park Pavilion Derks Park Pavilion Derks Park Pavilion Einstein Park Pavilion Erb Park Pavilion Green Meadows Park Pavilion Highview Park Pavilion Hoover Park Pavilion Hoover Park Pavilion Jaycee Park Pavilion Jaycee Park Pavilion Linos Park Pavilion Linosod Park Pavilion Linosod Park Pavilion Lutz Park Restroom Facility Lutz Park Restroom Facility	1620 E. Witzke Blvd., 54911 1620 E. Witzke Blvd., 54911 500 E. Franklin St., 54911 801 N. Briarcliff Dr., 54915 3220 E. Guyette St., 54911 1800 N. Durkee St., 54911 1800 N. Morrison St., 54911 1800 N. Morrison St., 54911 1600 F. Roleand Ave., 54913 100 W. Wayfarer Ln., 54913 100 W. Wayfarer Ln., 54913 1200 S. Jefferson St., 54915 121 N. Nicholas St., 54915 120 N. Lawrence St., 54914 401 N. Douglas St., 54914 1320 Lutz Dr., 54914 1320 Lutz Dr., 54914	1983 2012 2014 1952 2004 1977 1950, 2017 1950, 2017 1957 2000 1997 1981 1983 2007 1998 1997 2007 2012	1,190 560 864 830 1,008 1,456 3,057 1,008 1,200 2,88 792 1,460 2,000 1,428 1,008 7,009 3,58						
Appleton Memorial Park Restroom Facility City Park Pavilion Derks Park Pavilion Derks Park Pavilion Einstein Park Pavilion Erb Park Pavilion Erb Park Pavilion Highview Park Pavilion Highview Park Pavilion Jaycee Park Pavilion Janes Park Pavilion Jones Park Pavilion Linwood Park Pavilion Linsong Park Pavilion Litz Park Restroom Facility Litz Park Gazebo	1620 E. Witzke Blvd., 54911 1620 E. Witzke Blvd., 54911 1620 E. Witzke Blvd., 54911 800 F. Franklin St., 54911 801 N. Briarcliff Dr., 54915 3220 R. Jurke St., 54911 1800 N. Morrison St., 54911 65 Pheasant Ct., 54915 100 W. Wayfarer Ln., 54913 600 E. Roeland Ave, 54915 1200 S. Jefferson St., 54914 401 N. Douglas St., 54914 401 N. Douglas St., 54914 1320 Lutz Dr., 54914	1983 2012 2014 1952 2004 1977 1950, 2017 1950, 2017 2000 1997 1981 1983 1983 1983 1971 2007 2012 2012	1,190 560 884 830 1,088 1,456 3366 3,057 1,008 1,200 2,88 1,200 2,900 1,428 1,000 2,900 1,428 1,000 2,900 1,428 1,000 1,428 1,000 1,428 1,000 1,428 1,000 1,428 1,000 1,428 1,450 1,450 1,450 1,450 1,450 1,450 1,450 1,450 1,450 1,450 1,450 1,450 1,500 1,						
Appleton Memorial Park Restroom Facility City Park Pavilion Colony Oals Park Pavilion Derks Park Pavilion Einstein Park Pavilion Einstein Park Pavilion Highview Park Pavilion Highview Park Pavilion Hoover Park Pavilion Jaycee Park Pavilion Jones Park Pavilion Lions Park Pavilion Lions Park Pavilion Lions Park Pavilion Lions Park Pavilion Peabody Park Pavilion Perce Park Pavilion	1620 E. Witzke Blvd., 54911 1620 E. Witzke Blvd., 54911 1620 E. Witzke Blvd., 54911 800 F. Franklin St., 54911 801 N. Briarcliff Dr., 54915 3200 N. Durkee St., 54911 1800 N. Morrison St., 54911 1800 N. Morrison St., 54911 1800 N. Morrison St., 54913 100 W. Wayfarer Ln., 54913 600 E. Roeland Ave., 54915 301 W. Lawrence St., 54915 301 W. Lawrence St., 54914 401 N. Douglas St., 54914 1320 Lutz Dr., 54914 1320 Lutz Dr., 54914 1330 Lutz Dr., 54914 1301 W. Greenbay Rd., 54911 1305 W. Prospert Ave., 54914	1983 2012 2014 1952 2004 1977 1950, 2017 1950, 2017 1950, 2017 1987 1997 1997 1998 1997 1998 1971 2007 2012 1971	1,190 560 864 830 1,008 1,456 3,057 1,008 1,200 2,000 1,428 1,000 2,000 1,428 1,008 709 338 1,176 7,345						
Appleton Memorial Park Restroom Facility City Park Pavilion Derks Park Pavilion Derks Park Pavilion Einstein Park Pavilion Erb Park Pavilion Erb Park Pavilion Highview Park Pavilion Highview Park Pavilion Jaycee Park Pavilion Janes Park Pavilion Jones Park Pavilion Linwood Park Pavilion Linsong Park Pavilion Litz Park Restroom Facility Litz Park Gazebo	1620 E. Witzke Blvd., 54911 1620 E. Witzke Blvd., 54911 1620 E. Witzke Blvd., 54911 800 F. Franklin St., 54911 801 N. Briarcliff Dr., 54915 3220 R. Jurke St., 54911 1800 N. Morrison St., 54911 65 Pheasant Ct., 54915 100 W. Wayfarer Ln., 54913 600 E. Roeland Ave, 54915 1200 S. Jefferson St., 54914 401 N. Douglas St., 54914 401 N. Douglas St., 54914 1320 Lutz Dr., 54914	1983 2012 2014 1952 2004 1977 1950, 2017 1950, 2017 2000 1997 1981 1983 1983 1983 1971 2007 2012 2012	1,190 560 884 830 1,088 1,456 3366 3,057 1,008 1,200 2,88 1,200 2,900 1,428 1,000 2,900 1,428 1,000 2,900 1,428 1,000 1,428 1,000 1,428 1,000 1,428 1,000 1,428 1,000 1,428 1,450 1,450 1,450 1,450 1,450 1,450 1,450 1,450 1,450 1,450 1,450 1,450 1,500 1,						
Appleton Memorial Park Restroom Facility City Park Pavilion Derks Park Pavilion Derks Park Pavilion Einstein Park Pavilion Einstein Park Pavilion Green Meadows Park Pavilion Highview Park Pavilion Hoover Park Pavilion Hoover Park Pavilion Jaycee Park Pavilion Jaycee Park Pavilion Linos Park Pavilion Linos Park Pavilion Linos Park Pavilion Lutz Park Restroom Facility Lutz Park Restroom Facility Lutz Park Ravion Peabody Park Pavilion Pierce Park Pavilion/Stand Pierce Park Gazebo	1620 E. Witzke Blvd., 54911 1620 E. Witzke Blvd., 54911 1620 E. Witzke Blvd., 54911 800 F. Franklin St., 54911 801 N. Briarcliff Dr., 54915 3200 R. Jourkee St., 54911 1800 N. Morrison St., 54911 1800 N. Morrison St., 54911 1800 R. Maylarer Ln., 54913 600 E. Roeland Ave., 54915 301 W. Lawrence St., 54911 1200 S. Jefferson St., 54915 301 W. Lawrence St., 54914 1920 S. Matthias St., 54914 1320 Lutz Dr., 54914 1320 Lutz Dr., 54914 1035 W. Prospect Ave., 54914 1035 W. Prospect Ave., 54914	1983 2012 2014 1952 2004 1977 1950, 2017 1950, 2017 1957, 2007 1987 1987 1988 1987 1988 1987 2007 2012 1998 1971 2007 2012	1,190 560 864 830 1,008 1,456 3,057 1,008 1,200 2,800 2,000 1,428 1,008 2,000 1,428 1,008 3,057 3,455 1,176 7,345 5,54						
Appleton Memorial Park Restroom Facility City Park Pavilion Colony Oals Park Pavilion Derks Park Pavilion Einstein Park Pavilion Einstein Park Pavilion Green Meadows Park Pavilion Highview Park Pavilion Hoover Park Pavilion Hoover Park Pavilion Jaycee Park Pavilion Jones Park Pavilion Lons Park Pavilion Lins Park Pavilion Lins Park Pavilion Lutz Park Restroom Facility Lutz Park Restroom Facility Lutz Park Restroom Facility Pierce Park Davilon/Band Stand Pierce Park Gazebo Pierce Park Restroom & Storage Facility Schaefer Park Pavilion	1620 E. Witzke Blvd., 54911 1620 E. Witzke Blvd., 54911 1620 E. Witzke Blvd., 54911 800 F. Franklin St., 54913 320 E. Guyette St., 54915 3200 N. Durkee St., 54911 1800 N. Morrison St., 54911 1800 N. Morrison St., 54913 65 Pheasant Ct., 54915 100 W. Wayfarer Ln., 54913 600 E. Roeland Ave., 54915 301 W. Lawrence St., 54911 1200 S. Jefferson St., 54914 1920 S. Matthias St., 54914 1920 S. Matthias St., 54914 1320 Lutz Dr., 54914 1035 W. Prospect Ave., 54914 1036 W. Prospect Ave., 54914 1037 W. Prospect Ave., 54915	1983 2012 2014 1952 2004 1977 1950, 2017 1950, 2017 1957, 2007 1997 1981 1988 1997 1988 1997 2007 2012 1998 1971 2007 2012 1944 1975 22001 1966	1,190 560 864 830 1,008 1,456 3,057 1,008 1,428 792 1,460 2,000 1,428 7,000 1,428 1,008 358 1,176 554 4,405 554 1,655 1,134						
Appleton Memorial Park Restroom Facility City Park Pavilion Derks Park Pavilion Derks Park Pavilion Einstein Park Pavilion Einstein Park Pavilion Fb Park Pavilion Memorial Pavilion Memorial Pavilion Diones Park Pavilion Jones Park Pavilion Jones Park Pavilion Linwood Park Pavilion Liuns Park Pavilion Liuns Park Pavilion Lutz Park Gazebo Peabody Park Pavilion Pierce Park Pavilion/Band Stand Pierce Park Pavilion/Band Stand Pierce Park Gazebo Pierce Park Gazebo Pierce Park Restroom & Storage Facility Schaefer Park Pavilion	1620 E. Witzke Blvd., 54911 1620 E. Witzke Blvd., 54911 1620 E. Witzke Blvd., 54911 800 F. Frankin St., 54911 801 N. Briarcliff Dr., 54915 3220 R. Jurke St., 54911 1800 N. Morrison St., 54911 1800 N. Morrison St., 54911 160 F. Roeland Ave., 54915 100 W. Wayfarer Ln., 54913 600 F. Roeland Ave., 54915 1200 S. Jefferson St., 54914 401 N. Douglas St., 54914 401 N. Douglas St., 54914 1320 Lutz Dr., 54914 1320 Lutz Dr., 54914 1036 W. Prospect Ave., 54914 1037 W. Prospect Ave., 54914 1038 W. Prospect Ave., 54914 1037 W. Prospect Ave., 54914 1038 W. Prospect Ave., 54914 1037 W. Prospect Ave., 54914 1038 W. Prospect Ave., 54914 1038 W. Prospect Ave., 54914 1038 W. Prospect Ave., 54914 10318 E. Witzke Blvd., 54911 <td>1983 2012 2014 1952 2004 1977 1950, 2017 1987 2000 1997 1988 1971 2007 2012 1971 2012 1971 1944 1975 ??? 2012</td> <td>1,190 560 864 330 1,058 366 3,057 1,008 1,200 2,88 1,200 2,000 1,428 1,008 2,000 1,428 1,008 2,000 1,456 2,000 1,456 3,558 1,134 5,558</td> <td></td> <td></td> <td></td> <td>Image: Constraint of the sector of</td> <td></td>	1983 2012 2014 1952 2004 1977 1950, 2017 1987 2000 1997 1988 1971 2007 2012 1971 2012 1971 1944 1975 ??? 2012	1,190 560 864 330 1,058 366 3,057 1,008 1,200 2,88 1,200 2,000 1,428 1,008 2,000 1,428 1,008 2,000 1,456 2,000 1,456 3,558 1,134 5,558				Image: Constraint of the sector of		
Appleton Memorial Park Restroom Facility City Park Pavilion Derks Park Pavilion Derks Park Pavilion Einstein Park Pavilion Einstein Park Pavilion Highview Park Pavilion Highview Park Pavilion Hover Park Pavilion Jaycee Park Pavilion Uons Park Pavilion Lions Park Pavilion Lions Park Pavilion Lions Park Pavilion Dions Park Pavilion Dions Park Pavilion Dions Park Pavilion Dions Park Pavilion Dions Park Pavilion Dierce Park Restroom Facility Direce Park Restroom Facility Pierce Park Gazebo Pierce Park Restroom Storage Facility Schaefer Park Pavilion Scheig Center Telulah Park Pavilion, House Station (large)	1620 E. Witzke Blvd., 54911 1620 E. Witzke Blvd., 54911 1620 E. Witzke Blvd., 54911 800 F. Franklin St., 54911 801 N. Briarcliff Dr., 54915 320 N. Durke St., 54911 1800 N. Morrison St., 54911 1800 N. Morrison St., 54911 1800 N. Morrison St., 54911 100 W. Wayfarer Ln., 54913 600 E. Roeland Ave., 54915 1200 S. Jefferson St., 54914 030 W. Lawrence St., 54914 1320 Lut Dr., 54914 1320 Lut Dr., 54914 1320 Lut Dr., 54914 103 W. Prospect Ave., 54914 1036 W. Prospect Ave., 54914 1037 W. Prospect Ave., 54914 1038 W. Prospect Ave., 54914	1983 2012 2014 1952 2004 1977 1950, 2017 1950, 2017 1987 2000 1997 1981 1981 1981 1981 1987 2001 2012 1971 2007 2012 1974 1975 2001 1944 1975 2001	1,190 560 864 830 1,008 1,456 3,057 1,008 1,200 2,000 1,428 1,008 7,92 2,1,460 2,000 1,428 1,008 7,009 3,58 1,176 7,345 5,544 405 5,555 1,134 5,5658 2,418						
Appleton Memorial Park Restroom Facility City Park Pavilion City Park Pavilion Derks Park Pavilion Einstein Park Pavilion Einstein Park Pavilion Green Meadows Park Pavilion Green Meadows Park Pavilion Highview Park Pavilion Hoover Park Pavilion Jaycee Park Pavilion Jaycee Park Pavilion Jaycee Park Pavilion Linwood Park Pavilion Linwood Park Pavilion Linwood Park Pavilion Linwood Park Pavilion Linwood Park Pavilion Dieres Park Pavilion Pierce Park Restroom Facility Lutz Park Gazebo Pierce Park Log Building Pierce Park Log Building Pierce Park Restroom & Storage Facility Schaefer Park Pavilion Scheig Center Telulah Park Kitchen	1620 E. Witzke Blvd., 54911 1620 E. Witzke Blvd., 54911 1620 E. Witzke Blvd., 54911 801 N. Briarcliff Dr., 54915 3220 E. Guyette St., 54911 320 N. Durkee St., 54911 1800 N. Morrison St., 54911 65 Pheasant Ct., 54915 100 W. Wayfarer Ln., 54913 600 E. Roeland Ave., 54915 1200 S. Jefferson St., 54914 1200 S. Jefferson St., 54914 1320 Lutz Dr., 54914 1320 Lutz Dr., 54914 1320 Lutz Dr., 54914 1036 W. Prospect Ave., 54914 1036 W. Prospect Ave., 54914 1037 W. Prospect Ave., 54914 1038 W. Prospect Ave., 54915 1318 E. Witzke Blvd., 54915 1320 Lutz Dr., 54914 1037 W. Prospect Ave., 54914 1037 W. Prospect Ave., 54914 1038 W. Prospect Ave., 54915 1330 E. Witzke Blvd., 54915 1330 E. Witzke Blvd., 54915 1330 E. Newberry St., 54915	1983 2012 2014 1952 2004 1977 1950, 2017 1950, 2017 1987 2000 1997 1988 1997 1988 1997 2001 2017 1998 1971 2007 2012 1997 1998 1997 1998 1997 1998 1997 1994 1995 2001	1,190 560 864 830 1,008 1,456 3,057 1,008 1,450 2,000 2,88 792 1,460 2,000 1,428 1,008 709 358 1,126 5,54 405 5,54 405 5,54 4405 5,658 2,418 5,658						
Appleton Memorial Park Restroom Facility City Park Pavilion City Park Pavilion Derks Park Pavilion Einstein Park Pavilion Frb Park Pavilion Green Meadows Park Pavilion Highview Park Pavilion Hoover Park Pavilion Jones Park Pavilion Jones Park Pavilion Linwood Park Pavilion Linwood Park Pavilion Linons Park Pavilion Lutz Park Gazebo Peabody Park Pavilion Pierce Park Reavilion/Band Stand Pierce Park Reavilion/Band Stand Pierce Park Gazebo Pierce Park Restroom & Storage Facility Schaefer Park Pavilion Scheig Center Telulah Park Pavilion (small)	1620 E. Witzke Blvd., 54911 1620 E. Witzke Blvd., 54911 1620 E. Witzke Blvd., 54911 800 F. Frankin St., 54911 801 N. Briarcliff Dr., 54915 3220 R. Jurke St., 54911 1800 N. Morrison St., 54911 160 N. Morrison St., 54911 160 N. Morrison St., 54913 160 C. Reeland Ave., 54915 1200 S. Jefferson St., 54914 1201 N. Nicholas St., 54914 401 N. Douglas St., 54914 1301 W. Lawrence St., 54914 1301 W. Jawrence St., 54914 1301 W. Jawrence St., 54914 1301 W. Jawrence St., 54914 1320 Lutz Dr., 54914 1320 Lutz Dr., 54914 1035 W. Prospect Ave., 54914 1036 W. Prospect Ave., 54914 1037 W. Prospect Ave., 54914 1038 W. Prospect Ave., 54914 1030 E. Newberry St., 54915 1313 E. Witzke Bird., 54915 1300 E. Newberry St., 54915 1302 E. Newberry St., 54915 1302 E. Newberry St., 54915	1983 2012 2014 1952 2004 1977 1950, 2017 1987 2000 1997 1981 1983 2007 2012 1997 2012 1971 2007 2012 1971 1944 1975 2001 1966 1995 1996	1,190 560 864 830 1,008 1,456 366 3,057 1,008 1,200 2,88 1,200 2,000 1,428 1,008 2,000 1,428 1,008 2,000 1,456 3,557 1,134 5,558 2,418 625 1,525						
Appleton Memorial Park Restroom Facility City Park Pavilion Derks Park Pavilion Derks Park Pavilion Einstein Park Pavilion Einstein Park Pavilion Green Meadows Park Pavilion Highview Park Pavilion Hoover Park Pavilion Dones Park Pavilion Jaycee Park Pavilion Dones Park Pavilion Unos Park Pavilion Linss Park Pavilion Linss Park Pavilion Linss Park Pavilion Linss Park Pavilion Dierse Park Pavilion Dierce Park Pavilion Pierce Park Pavilion Pierce Park Pavilion Pierce Park Restroom Facility Pierce Park Restroom Storage Facility Schaefer Park Pavilion Scheig Center Telulah Park Kitchen	1620 E. Witzke Blvd., 54911 1620 E. Witzke Blvd., 54911 1620 E. Witzke Blvd., 54911 801 N. Briarcliff Dr., 54915 3220 E. Guyette St., 54911 320 N. Durkee St., 54911 1800 N. Morrison St., 54911 65 Pheasant Ct., 54915 100 W. Wayfarer Ln., 54913 600 E. Roeland Ave., 54915 1200 S. Jefferson St., 54914 1200 S. Jefferson St., 54914 1320 Lutz Dr., 54914 1320 Lutz Dr., 54914 1320 Lutz Dr., 54914 1036 W. Prospect Ave., 54914 1036 W. Prospect Ave., 54914 1037 W. Prospect Ave., 54914 1038 W. Prospect Ave., 54915 1318 E. Witzke Blvd., 54915 1320 Lutz Dr., 54914 1037 W. Prospect Ave., 54914 1037 W. Prospect Ave., 54914 1038 W. Prospect Ave., 54915 1330 E. Witzke Blvd., 54915 1330 E. Witzke Blvd., 54915 1330 E. Newberry St., 54915	1983 2012 2014 1952 2004 1977 1950, 2017 1987 2000 1997 1981 1983 7?? 2007 1988 1971 2007 2012 1971 1944 1975 7?? 2001 1966 1995 1940 2004 1975	1,190 560 864 330 1,008 1,456 386 3,057 1,008 1,200 2,88 1,200 2,000 1,428 1,000 2,000 1,428 1,000 2,000 1,428 1,000 2,000 1,456 1,200 1,456 1,200 1,456 1,200 1,456 1,200 1,456 1,200 1,456 1,126 1,200 1,456 1,126 1,200 1,456 1,126 1,126 1,200 1,456 1,12						

COMMUNITY & ECONOMIC DEVELOPMENT DEPARTMENT 2023 Mid-Year Report

All figures through June 30, 2023

Significant 2023 Events:

Planning

- 1. In collaboration with PRFM, amended Ch. 17: Subdivision Code, to update the fee-inlieu and other parks/trails related language within the Code.
- 2. Completed 3 Final plat approvals, including the Villas at Meade Pond (28 lots), Stone Ridge West (10 lots) and Trail View Estates South 3 (76 lots).
- 3. Facilitated the Seville Properties and Baldeagle Drive/Providence Avenue annexations, resulting in roughly 41.5 acres of land being annexed.
- 4. Hired and onboard a new Principal Planner to fill vacancy with internal promotion to Deputy Director.

Community & Economic Development

- 5. Development Agreements were completed for Fox Commons, Chase Bank and Rise Apartments, in alignment with the College North Neighborhood Plan.
- 6. Coordinated with F Street Development to facilitate delivery of an additional 250,000 square feet of manufacturing/industrial space (Phase II) in June and groundbreaking on Phase III Building.
- 7. Tax Incremental Districts: Completed closure of TID #6. Lead effort to create TID #13, encompassing all of the Southpoint Commerce Park.
- 8. Collaborative reorganization with Public Health to shift the Coordinated Entry Role to the Health Department, while strengthening collaboration with APD's Community Resources Unit in having the position embedded with their department.
- 9. Grant closeout for all COVID-19-related CDBG-CV grants. These funds were allocated during the pandemic to community partners that administered housing assistance, prevention and diversion programming, at-risk youth programming, street outreach efforts, small business support, and emergency shelter activities.
- 10. The 2022 Consolidated Annual Performance Evaluation Report (CAPER) and 2023 Annual Action Plan were prepared and submitted to the federal Housing and Urban Development Department (HUD).

- 11. Staff continues to promote competitive grant funds available to registered neighborhoods through the Neighborhood Grant Program (TNGP). Grants were awarded to three neighborhoods in 2023 Erb Park (Kaleidoscope Academy Mural), Historic Central (PorchFest), and Lawrence/City Park (Annual Block Party).
- 12. At mid-year, the Homeowner Rehabilitation Loan Program solicited two rounds of applications and began initiation of construction projects. The program is projected to rehabilitate 20-24 owner-occupied housing units by year end and invest nearly \$500,000 in home improvement loans.

Geographic Information System (GIS)

- 13. Initiated conversion of data to ArcGIS Parcel Fabric, update existing processes to utilize new Parcel Fabric and staff training. Effort is approximately half done.
- 14. Began migrating existing JavaScript 3.x to JavaScript 4.x applications, transition users from ArcMap software to ArcGIS Pro or a web-based environment.
- 15. Published and printed new Trails of the Fox Cities and City of Appleton maps.

Assessing

16. The Assessor's Office made significant progress in completing a 2-year long project to revalue all property in the City. This is the first time all classes of property have been revalued together in the same year since 1985. This work included valuing 24,000 residential properties and engaging in public relations planning. Future efforts will include implementing public relations/education on the revaluation, holding a 3-week open book to hear citizen concerns, and several days defending values before the Board of Review.

Inspections

- 17. In May 2023, the Inspections Division was moved from DPW to Comm Dev. This increased the Comm Dev department by nine (9) full time positions and one (1) seasonal position.
- 18. Inspections continued to work through staffing challenges with recruitment of vacant positions and succession planning. A second seasonal position was filled to assist with workload during the interim staffing period.

2023 Mid-Year Budget/Actual Comparison:

Community Development Budget/Actual Comparison

for the period ending June 30, 2023

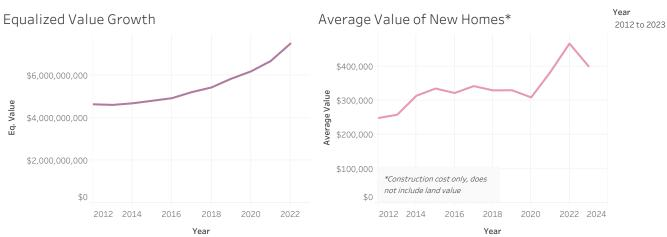
	Current	Current Year	% of
	YTD	Amended	Budget
	Actual	Budget	Expended
Administration	\$286,617	\$632,090	45.3%
Planning	\$112,681	\$310,345	36.3%
Marketing & Business Services	\$69,721	\$151,325	46.1%
New & Redevelopment Projects	\$128,932	\$269,324	47.9%
Assessing	\$296,124	\$624,456	47.4%
Inspections (Administration)	\$112,200	\$261,381	42.9%
Inspections	\$463,215	\$917,289	50.5%
Total:	\$1,469,490	\$3,166,210	46.4%

Department Dashboards on the Following Pages:

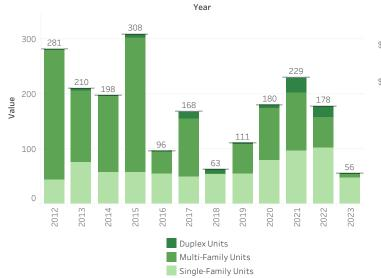
Community and Economic Development

The Community and Economic Development Department proactively fosters a healthy economy and a strong, welcoming community. Throughout the year, we will continue creation, execution and implementation of the City's Economic Development Strategic Plan, primary goals and key strategies that will result in development within targeted districts of the City and enhance the business climate and vibrancy of the community.

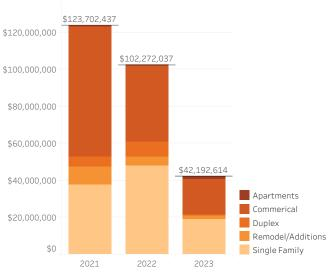
All 2023 numbers are reflective through June 30, 2023. Graphs without 2023 numbers do not have midyear values, as they are reported annually.



City of Appleton New Housing Units

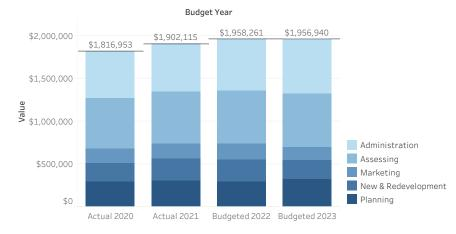


City Permit Value



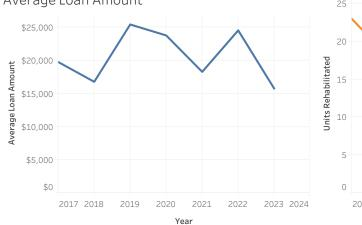
Year

Department Budget Summary



Community and Economic Development Cont.

Homeowner Rehabilitation Loan Program -Average Loan Amount





Inspection Permits

